

PRAGATI ENGINEERING COLLEGE

1-378, ADB Road, Surampalem-533437 (Approved by AICTE, Permanently Affiliated to JNTUK, KAKINADA)

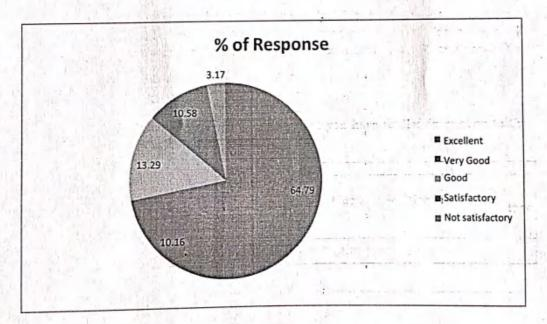
DEPARTMENT OF CIVIL ENGINEERING

Feedback Analysis on Curriculum Design from Stake holders 2022 - 2023:

The Department of Civil Engineering collects feedback from its stakeholders to monitor and evaluate its performance quality on curriculum and curriculum related issues. The feedback forms were collected from students on several aspects of curriculum and its learning related issues in terms of quality, competence, skills and professionalism. This feedback also considers other issues like delivery of curriculum by teachers. The report of feedback analysis is submitted to IQAC for necessary action and thereafter the analysis is shared with BoS Committee to take necessary measures and actions as to comply with the issues raised by the Stakeholders in New Curriculum.

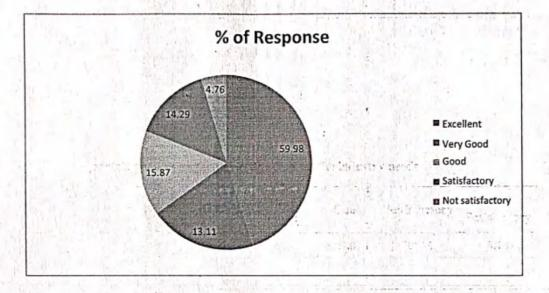
STUDENT FEEDBACK

| How do you rate the syllabus of the courses that you have studied in relation to the competencies expected out of the course | Excellent | Very Good | Good | Satisfactory | Not Satisfactory |
|--|-----------|--------------|-------|--------------|---------------------|
| % of Response | , 64.79 | 10.16 | 13.29 | 10.58 | 3.17 |



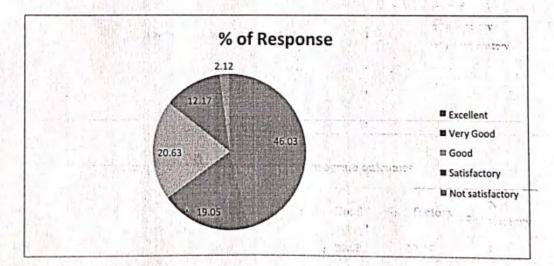
| Syllabus contains necessary technical skills to face the industry needs | Excellent | Very Good | Good | Satisfactory | Not Satisfactory |
|---|-----------|--------------|-------|--------------|---------------------|
| % of Response | 59.98 | 13.11 | 15.87 | 14.29 | 4.76 |

2. Syllabus contains necessary technical skills to face the industry needs



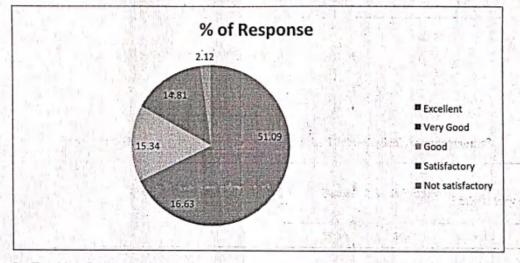
3. Has the curriculum covered all the aspects of the program outcomes

| Has the curriculum covered all the aspects of the program outcomes | Excellent | Very Good | Good | Satisfactory | Not Satisfactory |
|--|-----------|--------------|-------|--------------|---------------------|
| % of Response | 46.03 | 19.05 | 20.63 | 12.17 | 2.12 |



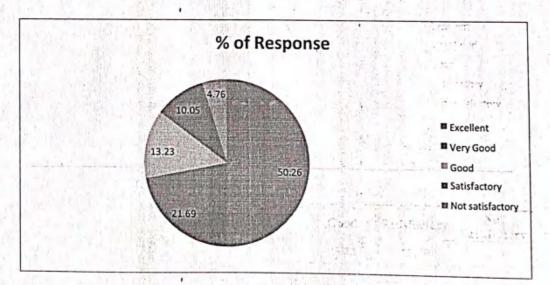
4. How do you rate the electives offered in relation to the Technological Advancements?

| How do you rate the electives offered in relation to the Technological Advancements? | Excellent | Very Good | Good | Satisfactory | Not Satisfactory |
|---|-----------|--------------|-------|--------------|---------------------|
| % of Response | 51.09 | 16.63 | 15.34 | 14.81 | 2.12 |



5. Teaching Quality is of high standards


| Teaching Quality is of high standards | Excellent | Very Good | Good | Satisfactory | Not Satisfactory |
|---------------------------------------|-----------|--------------|-------|--------------|---------------------|
| % of Response | 50.26 | 21.69 | 13.23 | 10.05 | 4.76 |



14


| The overall environment in the class was conductive to learning | Excellent | Very Good | Good | Satisfactory | Not Satisfactory |
|---|-----------|--------------|-------|--------------|---------------------|
| % of Response | 49.21 | 18.52 | 16.93 | 11.11 | 4.23 |

6. The overall environment in the class was conductive to learning



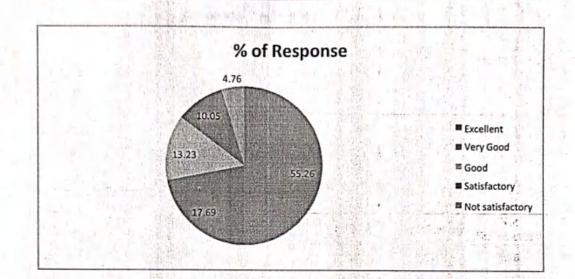
7. Laboratory Facilities are good

| Laboratory Facilities are good | Excellent | Very Good | Good | Satisfactory | Not Satisfactory |
|-----------------------------------|-----------|--------------|-------|--------------|---------------------|
| % of Response | 47.09 | 20.63 | 15.34 | 14.81 | 2.12 |



| 8. Projects/Research E | invironment is p | rovided |
|------------------------|------------------|---------|
|------------------------|------------------|---------|

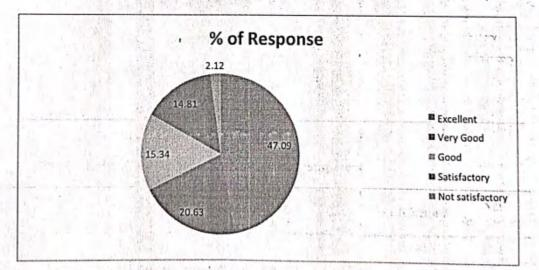
| Projects/Research Environment is provided | Excellent | Very Good | Good | Satisfactory | Not Satisfactory |
|--|-----------|--------------|-------|--------------|---------------------|
| % of Response | 55.26 | 17.69 | 13.23 | 10.05 | 4.76 |



9. Examination and Evaluation process is fair and transparent

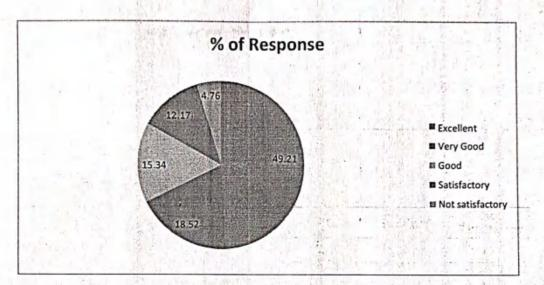
| Examination and Evaluation process is fair and transparent | Excellent | Very Good | Good | Satisfactory | Not Satisfactory |
|--|-----------|--------------|-------|--------------|---------------------|
| % of Response | 47.09 | 20.63 | 15.34 | 14.81 | 2.12 |

1




10. Library facilities are adequate

| Library facilities are adequate | Excellent | Very Good | Good ' | Satisfactory | Not Satisfactory |
|---------------------------------|-----------|--------------|--------|--------------|---------------------|
| % of Response | 49.21 | 18.52 | 15.34 | 12.17 | 4.76 |



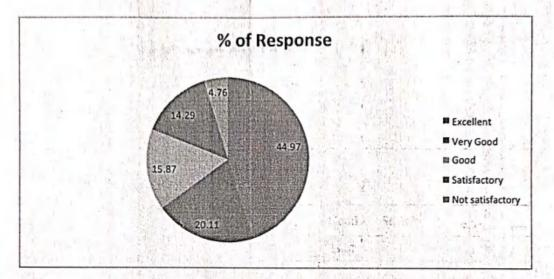
11. Placement facilities are satisfactory

| Placement facilities are satisfactory | Excellent | Very Good | Good | Satisfactory | Not Satisfactory |
|---------------------------------------|-----------|--------------|-------|--------------|---------------------|
| % of Response | 50.03 | 15.05 | 20.63 | 12.17 | 2.12 |



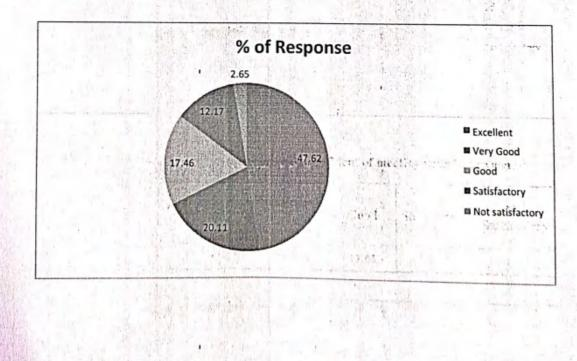
12. Providing industrial visits/ internships

| Providing industrial visits/ internships | ,Excellent | Very Good | Good | Satisfactory | Not Satisfactory |
|---|------------|--------------|-------|--------------|---------------------|
| % of Response | 44.97 | 20.11 | 15.87 | 14.29 | 4.76 |



13. Through the present program inputs, are you confident of meeting your future goals

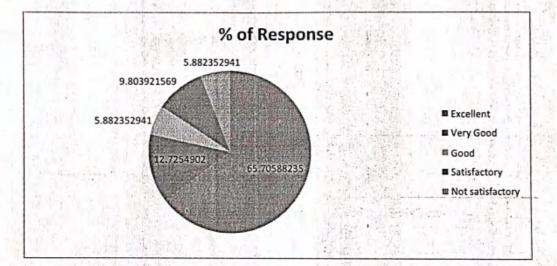
| Through the present program inputs, are you confident of meeting your future goals | Excellent | Very Good | Good | Satisfactory | Not Satisfactory |
|---|-----------|--------------|-------|--------------|---------------------|
| % of Response | 47.62 | 20.11 | 17.46 | 12.17 | 2.65 |



FACULTY FEEDBACK


| 1. | Curriculum | is based on | the needs of | the stake holders | 1 . A. |
|----|------------|-------------|--------------|-------------------|----------|
| | | A STATE | | | Sec. All |

| Curriculum is based on the needs of the stake holders | Excellent | Very Good | Good | Satisfactory | Not Satisfactory |
|---|-----------|--------------|------|--------------|---------------------|
| % of Response | 65.71 | 12.73 | 5.88 | 9.80 | 5.88 |



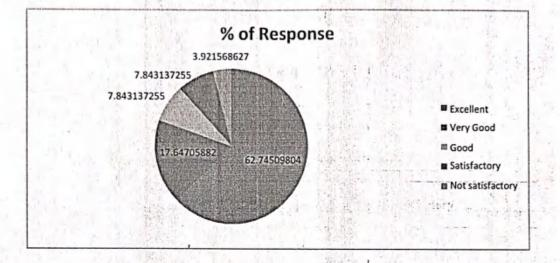
2. Objectives of the syllabus are well defined and clear to teachers & students

| Objectives of the syllabus are well defined and clear to teachers & students | Excellent | Very Good | Good | Satisfactory | Not Satisfactory |
|--|-----------|--------------|------|--------------|---------------------|
| % of Response | 67.63 | 18.65 | 9.80 | 1.96 | 1.96 |




| Sufficient number of prescribed books are available in the library | Excellent | Very Good | Good | Satisfactory | Not Satisfactory |
|--|-----------|--------------|------|--------------|---------------------|
| % of Response | , 62.75 | 17.65 | 7.84 | 7.84 | 3.92 |

3. Sufficient number of prescribed books are available in the library




4. Sufficient practical exposure is provided for the theoretical concepts in the courses

| Sufficient practical exposure is provided for the theoretical concepts in the courses | Excellent | Very Good | Good | Satisfactory | Not Satisfactory |
|--|-----------|--------------|-------|--------------|---------------------|
| % of Response | 68.63 | 15.69 | 11.76 | 1.96 | 1,96 |



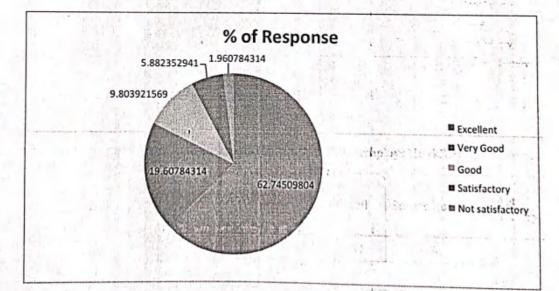
| The course has good balance between theory & application. | Excellent | Very Good | Good | Satisfactory | Not Satisfactory |
|---|-----------|--------------|------|--------------|---------------------|
| % of Response | 64.71 | 15.69 | 7.84 | 3.92 | 7.84 |

5. The course has good balance between theory & application.




6. The course curriculum provides opportunities to develop employable skill in the student.

| The course curriculum provides opportunities to develop employable skill in the student. | Excellent | Very Good | Good | Satisfactory | Not Satisfactory |
|---|-----------|--------------|------|--------------|---------------------|
| % of Response | 62.75 | 19.61 | 9.80 | 5.88 | 1.96 |




7. Tests and examinations are conducted at appropriate time with proper coverage of syllabus

| Tests and examinations are conducted at appropriate time with proper coverage of syllabus | | Very Good | Good | Satisfactory | Not Satisfactory |
|--|-------|--------------|------|--------------|---------------------|
| % of Response | 75.55 | 14.65 | 5.88 | 1.96 | 1.96 |



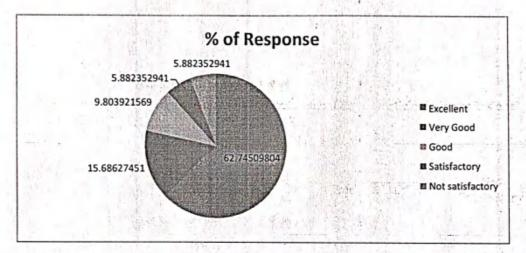
8. Would you have the freedom to adopt new techniques of teaching.

| Would you have the freedom to adopt new techniques of teaching. | Excellent | Very Good | Good | Satisfactory | Not Satisfactory |
|---|-----------|--------------|------|--------------|---------------------|
| % of Response | 66.67 | 15.69 | 7.84 | 5.88 | 3.92 |



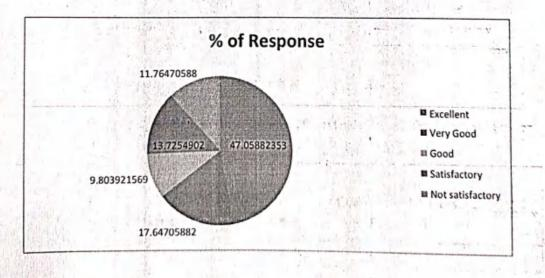
9. The college provide encouragement to all faculty members to participate in professional development & faculty development programme.

| The college provide encouragement to all faculty members to participate in professional development & faculty development programme. | Excellent | Very Good | Good | Satisfactory | Not Satisfactory |
|---|-----------|--------------|------|--------------|---------------------|
| % of Response | 62.75 | 15.69 | 9.80 | 5.88 | 5.88 |



10. Research and development facilities are widely extended to all faculty members for research oriented projects.


| Research and development facilities are widely extended to all faculty members for research oriented projects. | Excellent | Very Good | Good | Satisfactory | Not Satisfactory |
|--|-----------|--------------|------|--------------|---------------------|
| % of Response | 47.06 | 17.65 | 9.80 | 13.73 | 11.76 |



ALUMNI FEEDBACK

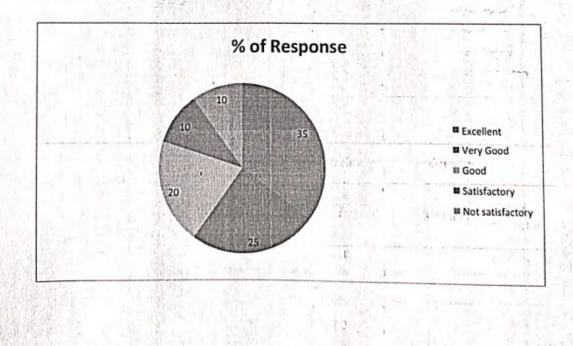
1. The Extent to which the curriculum is meeting the industrial and professional needs

| The Extent to which the curriculum is meeting the industrial and professional needs | Excellent | Very Good | Good | Satisfactory | Not Satisfactory |
|--|-----------|--------------|------|--------------|---------------------|
| % of Response | 35 | 30 | 20 | 5 | 10 |



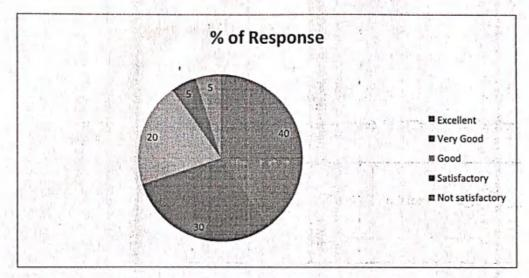
2. How do you rate your acquired knowledge to interrelate with other domain

| How do you rate your acquired knowledge to interrelate with other domain | Excellent | Very Good | Good | Satisfactory | Not Satisfactory |
|---|-----------|--------------|------|--------------|---------------------|
| % of Response | 35 | 25 | 20 | 10 | 10 |



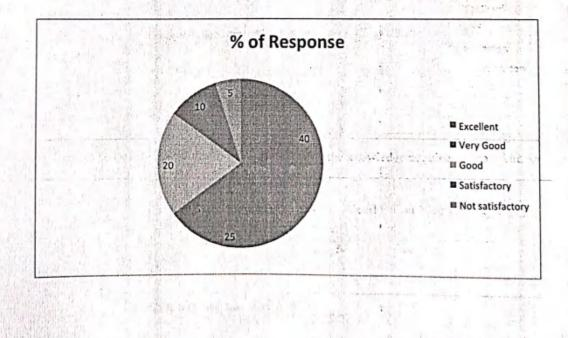
3. How good are the opportunities you got to pursue research in IITs, NITS, Foreign Universities and R&D Organizations

| How good are the opportunities you got to pursue research in IITs, NITS, Foreign Universities and R&D Organizations | Excellent | Very Good | Good | Satisfactory | Not Satisfactory |
|---|-----------|--------------|------|--------------|---------------------|
| % of Response | 40, | 30 | 20 | 5 | 5 |



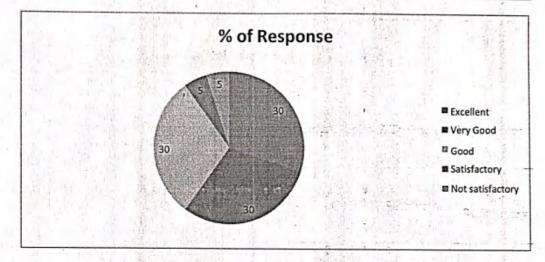
4. Rate your knowledge in designing a product with the knowledge acquired in your course

| Rate your knowledge in designing a product with the knowledge acquired in your course | | Very Good | Good | Satisfactory | Not Satisfactory |
|---|----|--------------|------|--------------|---------------------|
| % of Response | 40 | 25 | 20 | 10 | 5 |



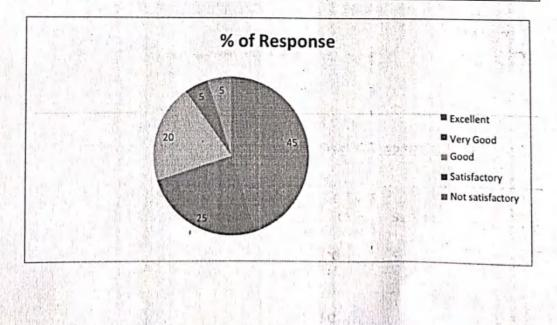
5. To What extent you are updated with evolving trends, tool and Technology in your area of specialization

| To What extent you are updated with evolving trends, tool and Technology in your area of specialization | Excellent | Very Good | Good | Satisfactory | Not Satisfactory |
|---|-----------|--------------|------|--------------|---------------------|
| % of Response | 30 | 30 | 30 | 5 | 5 |



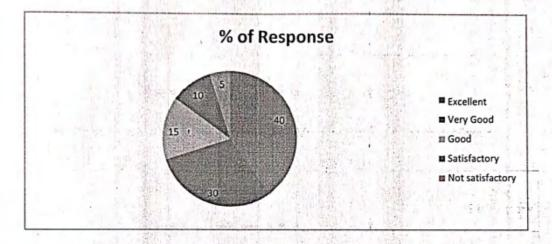
6. Your involvement and participation in the outreach activities up serving the needy and society at large

| Your involvement and participation in the outreach activities up serving the needy and society at large | Excellent ' | Very Good | Good | Satisfactory | Not Satisfactory |
|--|----------------|--------------|------|--------------|---------------------|
| % of Response | 45 | 25 | 20 | 5 | 5 |



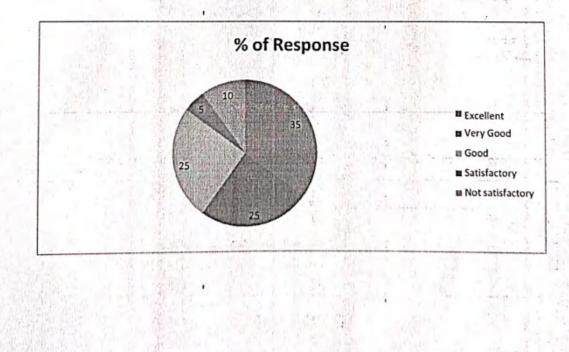
7. How far you could explore the entrepreneurship opportunity in the area of your specialization

| How far you could explore the entrepreneurship opportunity in the area of your specialization | Excellent | Very Good | Good | Satisfactory | Not Satisfactory |
|--|-----------|--------------|------|--------------|---------------------|
| % of Response | 40 | 30 | 15 | 10 | 5 |

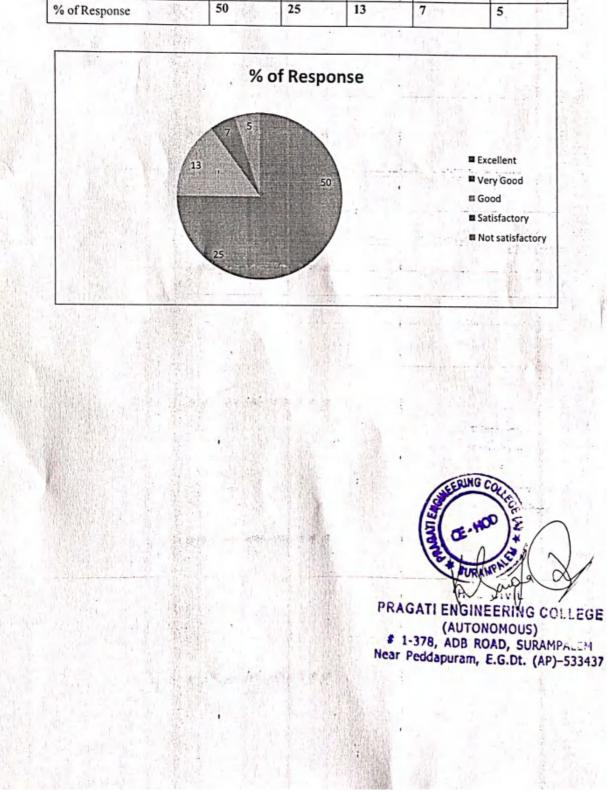


8. How far your experience in different teams in the institute is useful in current profession

| How far your experience in different teams in the institute is useful in current profession | | Very Good | Good | Satisfactory | Not Satisfactory |
|--|----|--------------|------|--------------|---------------------|
| % of Response | 35 | 25 | 25 | 5 | .10 |



How do you rate at the
acquired managerial and
communication skill help
your professional growthExcellentVery
GoodGoodSatisfactoryNot
Satisfactory% of Response50251375



9. How do you rate at the acquired managerial and communication skill help your professional growth



PRAGATI ENGINEERING COLLEGE (Autonomous) ADB Road Surangelen F G DI, A P., 513-617 (Approved by AB TE. Permanently Affihisted to INTUK Rakinada) (Becominated by URC Under Stechnos '(6) and U.(10) of UGC set 1936) Ph 08837 232233. M. Website www.progeti.ev.m.

Department of Electrical and Electronics Engineering

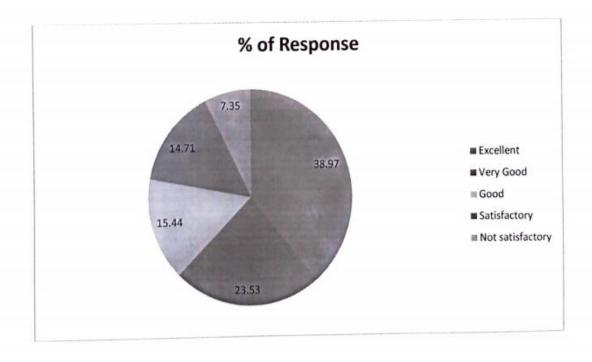
Feedback Analysis on Curriculum Design from Stake holders - 2022-23

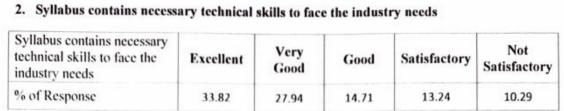
The Department collects feedback from its stakeholders to monitor and evaluate its performance quality on curriculum and curriculum related issues. The feedback forms were collected from students on several aspects of curriculum and its learning related issues in terms of quality, competence, skills and professionalism. This feedback also considers other issues like delivery of curriculum by teachers. The report of feedback analysis is submitted to IQAC for necessary action and thereafter the analysis is shared with BoS Committee to take necessary measures and actions as to comply with the issues raised by the Stakeholders in New Curriculum.

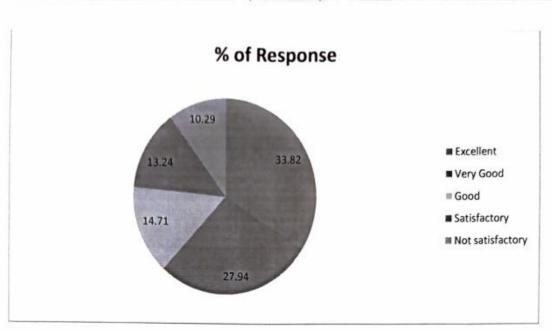
STUDENT FEEDBACK

1. How do you rate the syllabus of the courses that you have studied in relation to the competencies expected out of the course

| How do you rate the syllabus of the courses that you have studied in relation to the competencies expected out of the course | Excellent | Very Good | Good | Satisfactory | Not Satisfactory |
|--|-----------|--------------|-------|--------------|---------------------|
| % of Response | 38.97 | 23.53 | 15.44 | 14.71 | 7.35 |

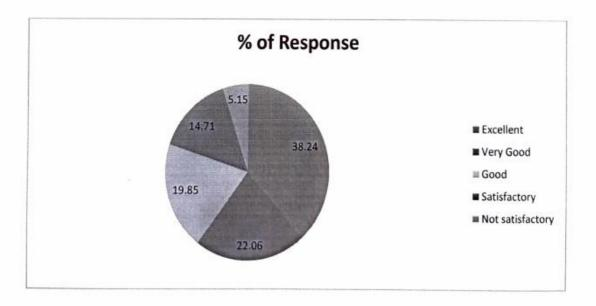






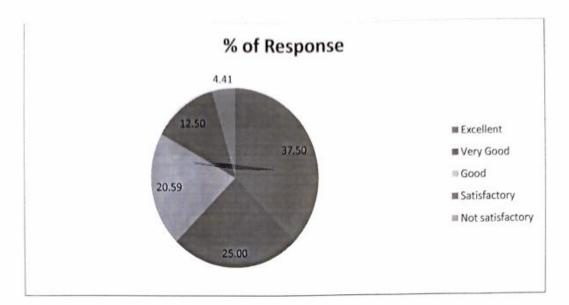
3. Has the curriculum covered all the aspects of the program outcomes

| Has the curriculum covered all the aspects of the program outcomes | Excellent | Very Good | Good | Satisfactory | Not Satisfactory |
|--|-----------|--------------|-------|--------------|---------------------|
| % of Response | 38.24 | 22.06 | 19.85 | 14.71 | 5.15 |



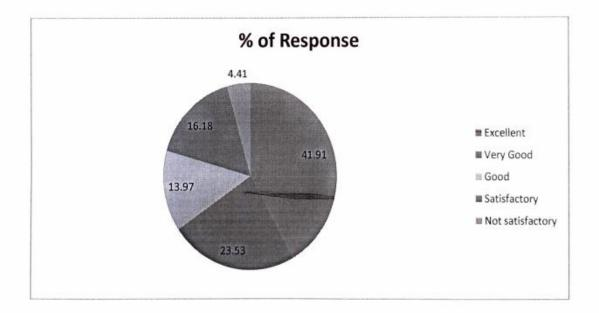
4. How do you rate the electives offered in relation to the Technological Advancements?

| How do you rate the electives offered in relation to the Technological Advancements? | Excellent | Very Good | Good | Satisfactory | Not Satisfactory |
|---|-----------|--------------|-------|--------------|---------------------|
| % of Response | 37.50 | 25.00 | 20.59 | 12.50 | 4.41 |



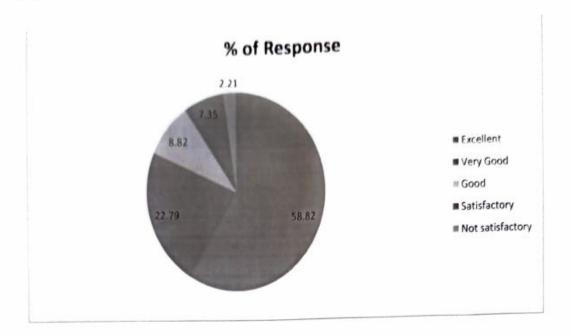
5. Teaching Quality is of high standards

| Teaching Quality is of high standards | Excellent | Very Good | Good | Satisfactory | Not Satisfactory |
|---------------------------------------|-----------|--------------|-------|--------------|---------------------|
| % of Response | 41.91 | 23.53 | 13.97 | 16.18 | 4.41 |



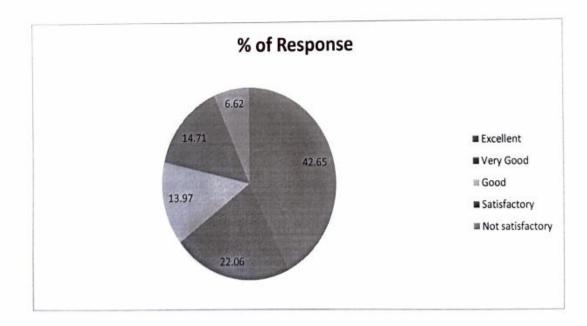
6. The overall environment in the class was conductive to learning

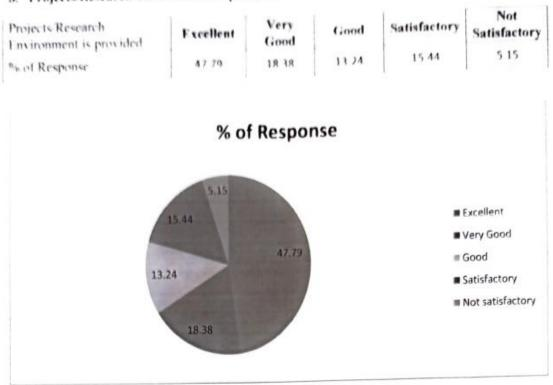
| The overall environment in the class was conductive to | Excellent | Very Good | Good | Satisfactory | Not Satisfactory |
|--|-----------|--------------|------|--------------|---------------------|
| learning | | | | 7.35 | 2 21 |
| % of Response | 58.82 | 27 79 | 8.82 | 1 | 11 |



7. Laboratory Facilities are good

| Laboratory Facilities are good | Excellent | Very Good | Good | Satisfactory | Not Satisfactory |
|-----------------------------------|-----------|--------------|-------|--------------|---------------------|
| % of Response | 42.65 | 22.06 | 13.97 | 14.71 | 6.62 |

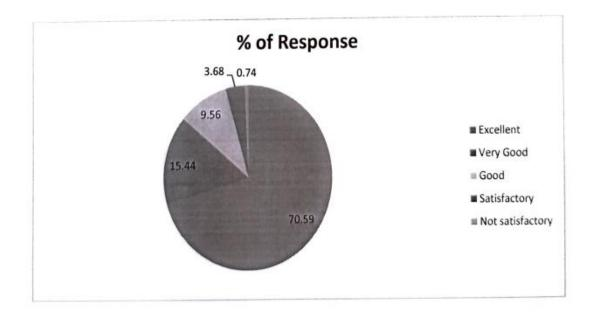




8. Projects/Research Environment is provided

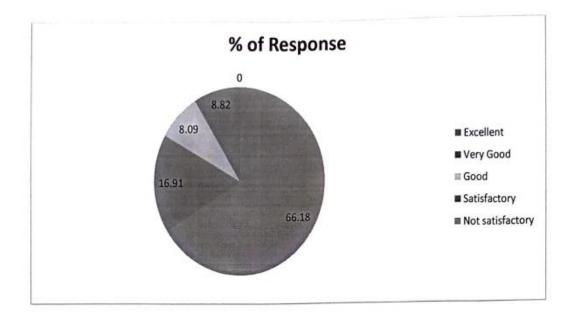
9. Examination and Evaluation process is fair and transparent

| Examination and Evaluation process is fair and transparent | Excellent | Very Good | Good | Satisfactory | Not Satisfactory |
|--|-----------|--------------|------|--------------|---------------------|
| % of Response | 70.59 | 15.44 | 9.56 | 3.68 | 0.74 |




10. Library facilities are adequate

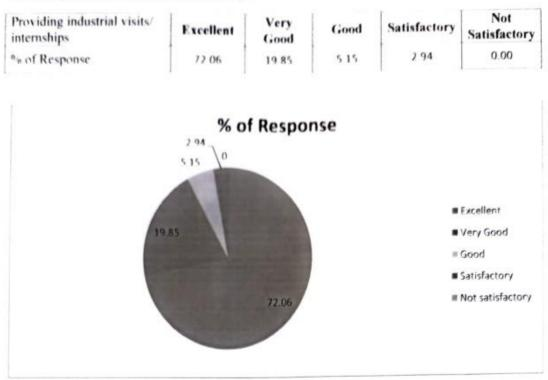
| Library facilities are adequate | Excellent | Very Good | Good | Satisfactory | Not Satisfactory |
|------------------------------------|-----------|--------------|------|--------------|---------------------|
| % of Response | 66.18 | 16.91 | 8.09 | 8.82 | 0.00 |



11. Placement facilities are satisfactory

| Placement facilities are satisfactory | Excellent | Very Good | Good | Satisfactory | Not Satisfactory |
|--|-----------|--------------|-------|--------------|---------------------|
| % of Response | 44.12 | 19.12 | 13.24 | 16.91 | 6.62 |






12. Providing industrial visits/ internships

13. Through the present program inputs, are you confident of meeting your future goals

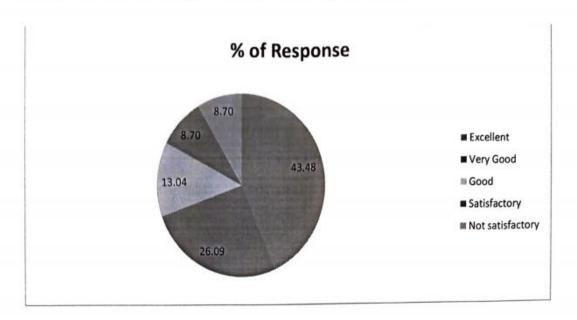
| Through the present program inputs, are you confident of meeting your future goals | Excellent | Very Good | Good | Satisfactory | Not Satisfactory |
|---|-----------|--------------|-------|--------------|---------------------|
| % of Response | 29.41 | 26.47 | 21.32 | 15.44 | 7.35 |



FACULTY FEEDBACK

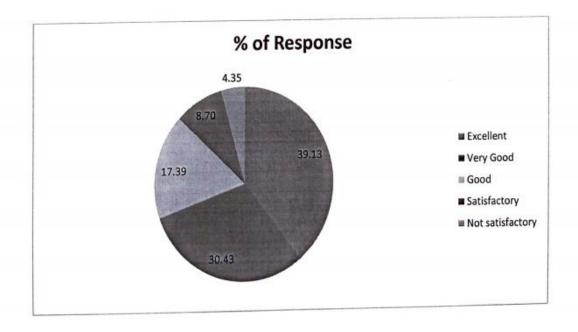
1. Curriculum is based on the needs of the stake holders

| Curriculum is based on the needs of the stake holders | Excellent | Very Good | Good | Satisfactory | Not Satisfactory |
|---|-----------|--------------|-------|--------------|---------------------|
| % of Response | 43.48 | 26.09 | 13.04 | 8.70 | 8.70 |



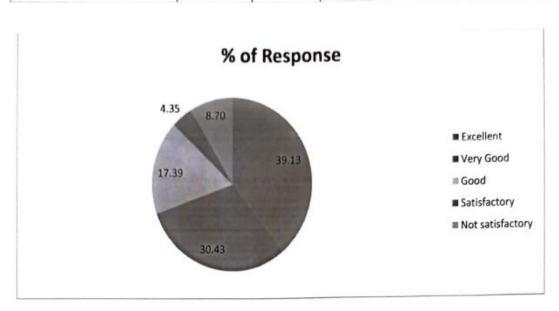
2. Objectives of the syllabus are well defined and clear to teachers & students

| Objectives of the syllabus are well defined and clear to teachers & students | Excellent | Very Good | Good | Satisfactory | Not Satisfactory |
|--|-----------|--------------|-------|--------------|---------------------|
| % of Response | 39.13 | 30.43 | 17.39 | 8.70 | 4.35 |



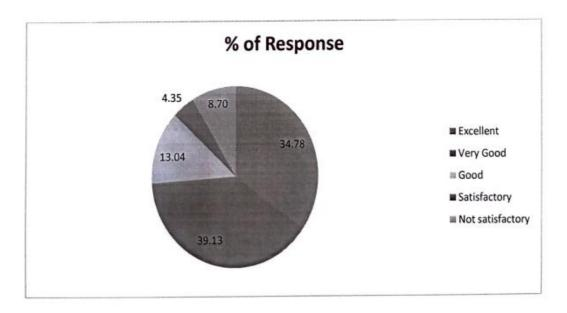
| Sufficient number prescribed books a available in the library | of tre Excellent | Very Good | Good | Satisfactory | Not Satisfactory |
|---|---------------------|--------------|-------|--------------|---------------------|
| % of Response | 39.13 | 30.43 | 17.39 | 4.35 | 8.70 |


3. Sufficient number of prescribed books are available in the library



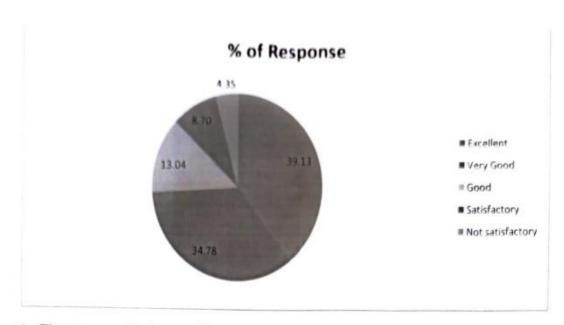
4. Sufficient practical exposure is provided for the theoretical concepts in the courses

| Sufficient practical exposure is provided for the theoretical concepts in the courses | Excellent | Very Good | Good | Satisfactory | Not Satisfactory |
|--|-----------|--------------|-------|--------------|---------------------|
| % of Response | 34.78 | 39.13 | 13.04 | 4.35 | 8.70 |






5. The course has good balance between theory & application.



6. The course curriculum provides opportunities to develop employable skill in the student.

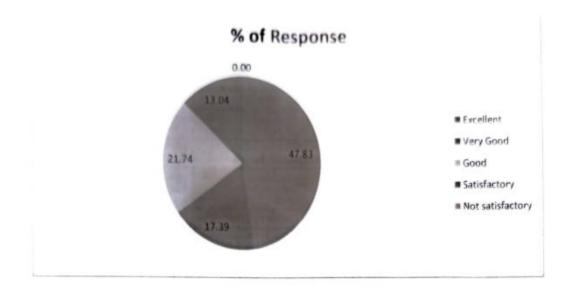
| The course curriculum provides opportunities to develop employable skill in the student. | Excellent | Very Good | Good | Satisfactory | Not Satisfactory |
|---|-----------|--------------|-------|--------------|---------------------|
| % of Response | 39.13 | 26.09 | 17.39 | 8.70 | 8.70 |





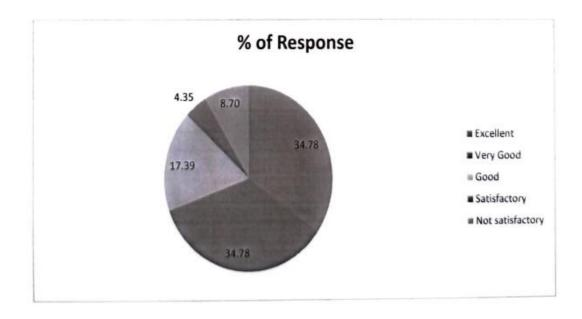
7. Tests and examinations are conducted at appropriate time with proper coverage of syllabus

| Tests and examinations are conducted at appropriate time with proper coverage of syllabus | Excellent | Very Good | Good | Satisfactory | Not Satisfactory |
|--|-----------|--------------|-------|--------------|---------------------|
| the of Response | 47 81 | 17.39 | 21.74 | 13.04 | 0.00 |



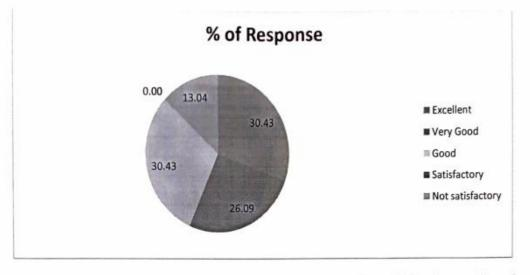
8. Would you have the freedom to adopt new techniques of teaching.

| Would you have the freedom to adopt new techniques of teaching. | Excellent | Very Good | Good | Satisfactory | Not Satisfactory |
|---|-----------|--------------|-------|--------------|---------------------|
| % of Response | 34.78 | 34.78 | 17.39 | 4.35 | 8.70 |



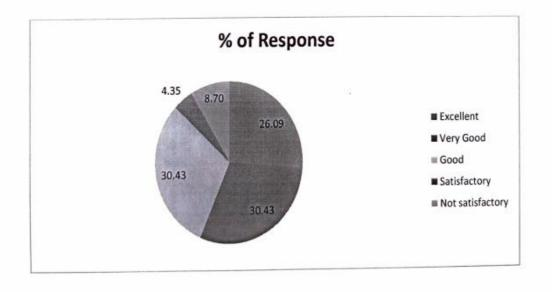
9. The college provide encouragement to all faculty members to participate in professional development & faculty development programme.

| The college provide encouragement to all faculty members to participate in professional development & faculty development programme. | Excellent | Very Good | Good | Satisfactory | Not Satisfactory |
|---|-----------|--------------|-------|--------------|---------------------|
| % of Response | 30.43 | 26.09 | 30.43 | 0.00 | 13.04 |




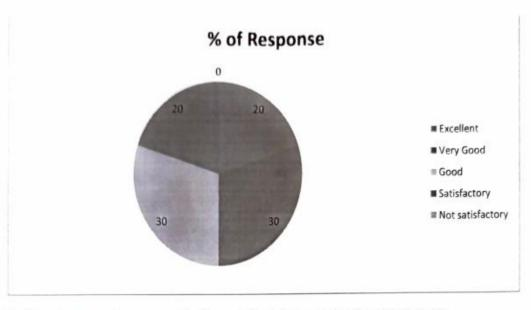
10. Research and development facilities are widely extended to all faculty members for research oriented projects.

| Research and development facilities are widely extended to all faculty members for research oriented projects. | Excellent | Very Good | Good | Satisfactory | Not Satisfactory |
|--|-----------|--------------|-------|--------------|---------------------|
| % of Response | 26.09 | 30.43 | 30.43 | 4.35 | 8.70 |



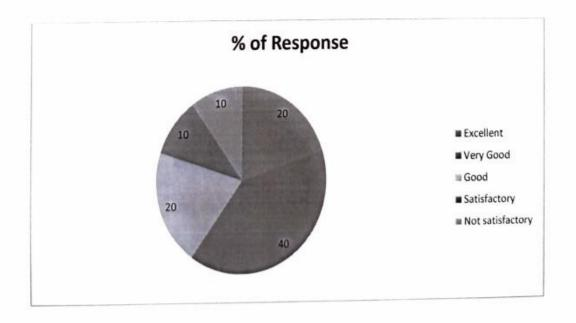
ALUMNI FEEDBACK

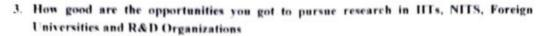





2. How do you rate your acquired knowledge to interrelate with other domain

| How do you rate your acquired knowledge to interrelate with other domain | Excellent | Very Good | Good | Satisfactory | Not Satisfactory |
|---|-----------|--------------|------|--------------|---------------------|
| % of Response | 20 | 40 | 20 | 10 | 10 |



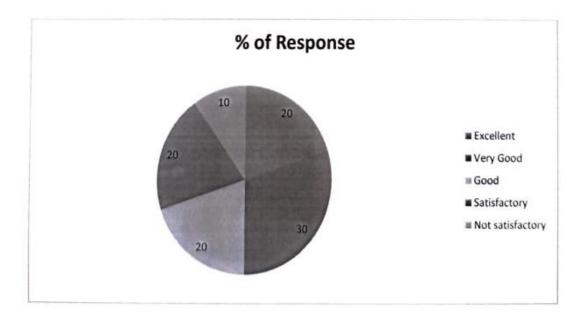


| How good are the opportunities you got to pursue research in IITs, NITS, Foreign Universities and R&D Organizations | Excellent | Very Good | Good | Satisfactory | Not Satisfactory |
|---|-----------|--------------|------|--------------|---------------------|
| * of Response | 10 | 30 | 40 | 0 | 20 |



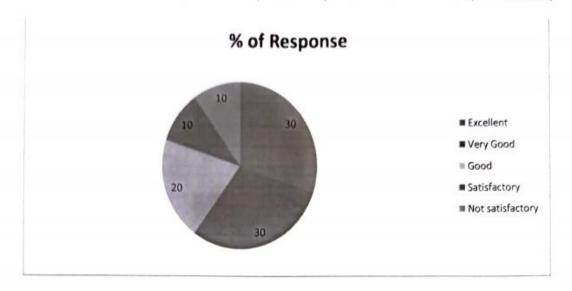
4. Rate your knowledge in designing a product with the knowledge acquired in your course

| Rate your knowledge in designing a product with the knowledge acquired in your course | Excellent | Very Good | Good | Satisfactory | Not Satisfactory |
|---|-----------|--------------|------|--------------|---------------------|
| % of Response | 20 | 30 | 20 | 20 | 10 |



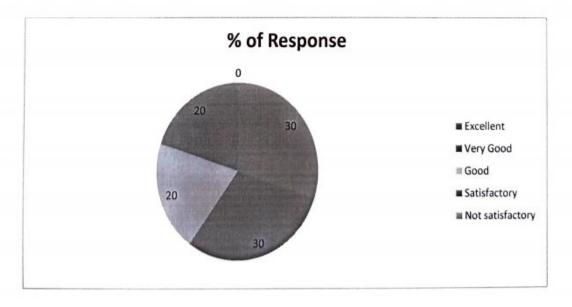
5. To What extent you are updated with evolving trends, tool and Technology in your area of specialization

| To What extent you are updated with evolving trends, tool and Technology in your area of specialization | Excellent | Very Good | Good | Satisfactory | Not Satisfactory |
|---|-----------|--------------|------|--------------|---------------------|
| °n of Response | 30 | 30 | 20 | 10 | 10 |




6. Your involvement and participation in the outreach activities up serving the needy and society at large

| Your involvement and participation in the outreach activities up serving the needy and society at large | | Very Good | Good | Satisfactory | Not Satisfactory |
|--|----|--------------|------|--------------|---------------------|
| % of Response | 30 | 30 | 20 | 20 | 0 |




7. How far you could explore the entrepreneurship opportunity in the area of your specialization

| How far you could explore the entrepreneurship opportunity in the area of your specialization | | Very Good | Good | Satisfactory | Not Satisfactory |
|--|----|--------------|------|--------------|---------------------|
| % of Response | 30 | 20 | 30 | 10 | 10 |



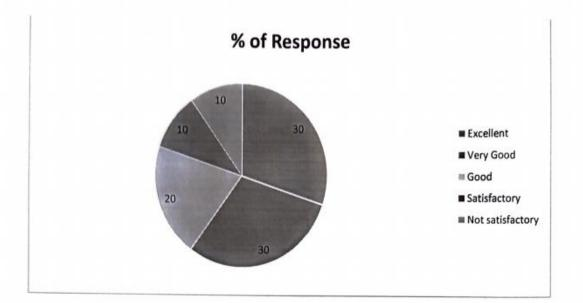
8. How far your experience in different teams in the institute is useful in current profession

| How far your experience in different teams in the institute is useful in current profession | Excellent | Very Good | Good | Satisfactory | Not Satisfactory |
|--|-----------|--------------|------|--------------|---------------------|
| % of Response | 20 | 30 | 30 | 20 | 0 |



9. How do you rate at the acquired managerial and communication skill help your professional growth

| How do you rate at the acquired managerial and communication skill help your professional growth | | Very Good | Good | Satisfactory | Not Satisfactory |
|---|----|--------------|------|--------------|---------------------|
| % of Response | 30 | 30 | 20 | 10 | 10 |







PRAGATI ENGINEERING COLLEGE

(Autonomous)

ADB Road, Surampalem, E.G.Dt., A.P. – 533 437 (Approved by AICTE, Permanently Affiliated to JNTUK, Kakinada, Accredited by NAAC with 'A' Grade) (Recognized by UGC Under Sections 2(f) and 12 (B) of UGC act, 1956) Ph: 08852 – 252233, 34. Website: www.pragati.ac.in

DEPARTMENT OF MECHANICAL ENGINEERING

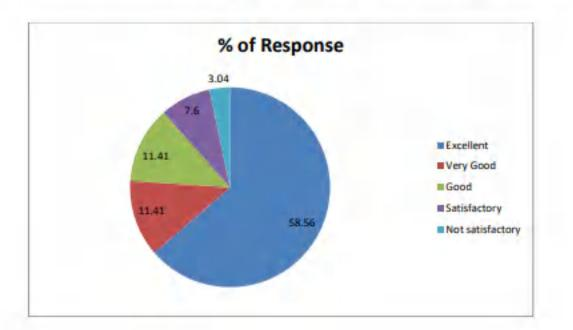
Feedback Analysis on Curriculum Design from Stake holders - 2022-23

The Department collects feedback from its stakeholders to monitor and evaluate its performance quality on curriculum and curriculum related issues. The feedback forms were collected from students on several aspects of curriculum and its learning related issues in terms of quality, competence, skills and professionalism. This feedback also considers other issues like delivery of curriculum by teachers. The report of feedback analysis is submitted to IQAC for necessary action and thereafter the analysis is shared with BoS Committee to take necessary measures and actions as to comply with the issues raised by the Stakeholders in New Curriculum.

STUDENT FEEDBACK

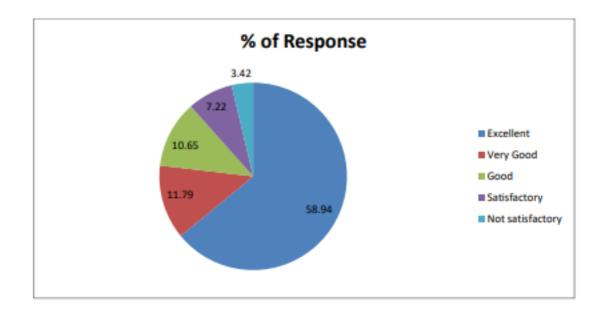
 How do you rate the syllabus of the courses that you have studied in relation to the competencies expected out of the course

| How do you rate the syllabus of the courses that you have studied in relation to the competencies expected out of the course | Excellent | Very Good | Good | Satisfactory | Not Satisfactory |
|--|-----------|--------------|-------|--------------|---------------------|
| % of Response | 58.56 | 11.41 | 11.41 | 7.60 | 3.04 |



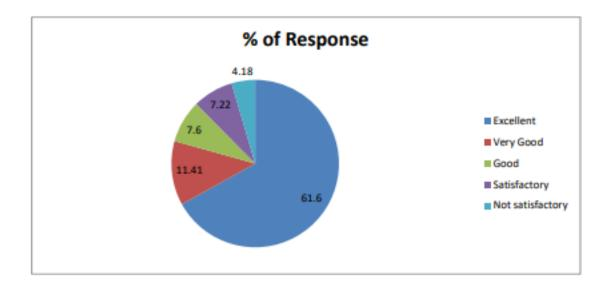
2. Syllabus contains necessary technical skills to face the industry needs

| Syllabus contains necessary technical skills to face the industry needs | Excellent | Very Good | Good | Satisfactory | Not Satisfactory |
|---|-----------|--------------|-------|--------------|---------------------|
| % of Response | 58.94 | 11.79 | 10.65 | 7.22 | 3.42 |



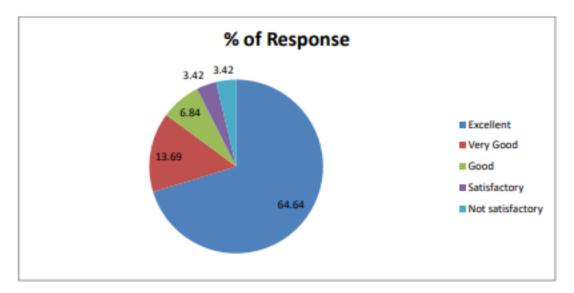
3. Has the curriculum covered all the aspects of the program outcomes

| Has the curriculum covered all the aspects of the program outcomes | | Very Good | Good | Satisfactory | Not Satisfactory |
|--|-------|--------------|------|--------------|---------------------|
| % of Response | 61.60 | 11.41 | 7.60 | 7.22 | 4.18 |



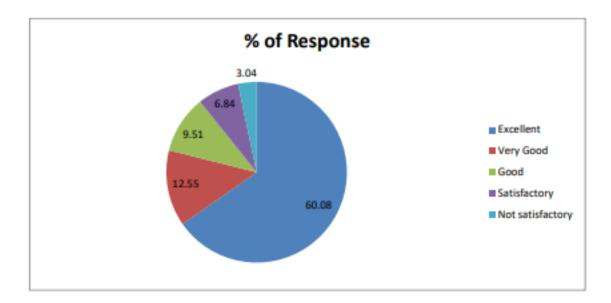
4. How do you rate the electives offered in relation to the Technological Advancements?

| How do you rate the electives offered in relation to the Technological Advancements? | Excellent | Very Good | Good | Satisfactory | Not Satisfactory |
|---|-----------|--------------|------|--------------|---------------------|
| % of Response | 64.64 | 13.69 | 6.84 | 3.42 | 3.42 |



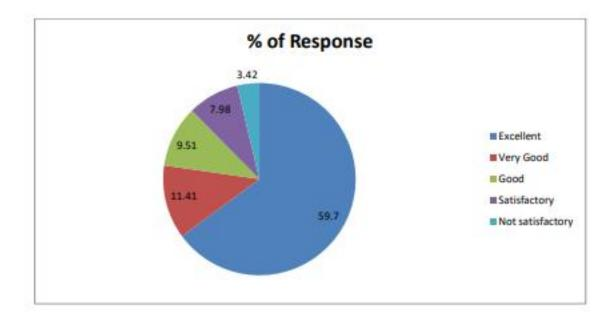
5. Teaching Quality is of high standards

| Teaching Quality is of high standards | Excellent | Very Good | Good | Satisfactory | Not Satisfactory |
|--|-----------|--------------|------|--------------|---------------------|
| % of Response | 60.08 | 12.55 | 9.51 | 6.84 | 3.04 |



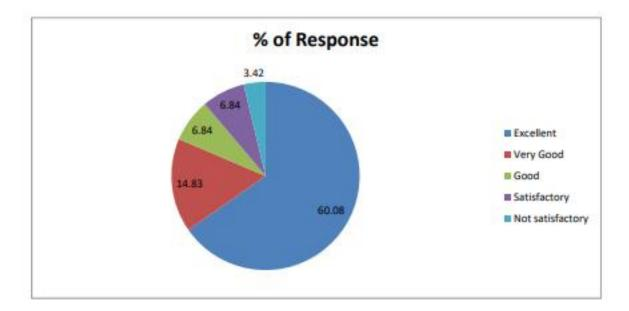
6. The overall environment in the class was conductive to learning

| The overall environment in the class was conductive to learning | Excellent | Very Good | Good | Satisfactory | Not Satisfactory |
|---|-----------|--------------|------|--------------|---------------------|
| % of Response | 59.70 | 11.41 | 9.51 | 7.98 | 3.42 |



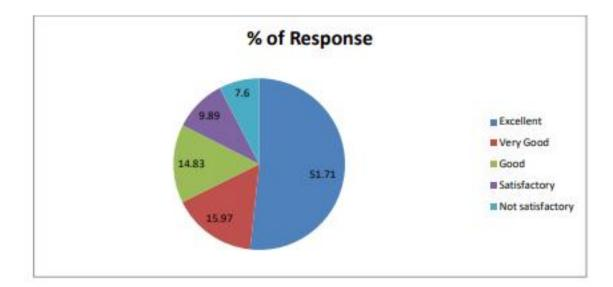
7. Laboratory Facilities are good

| Laboratory Facilities are good | Excellent | Very Good | Good | Satisfactory | Not Satisfactory |
|-----------------------------------|-----------|--------------|------|--------------|---------------------|
| % of Response | 60.08 | 14.83 | 6.84 | 6.84 | 3.42 |



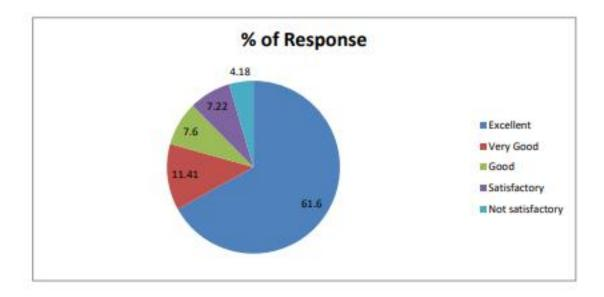
8. Projects/Research Environment is provided

| Projects/Research Environment is provided | Excellent | Very Good | Good | Satisfactory | Not Satisfactory |
|--|-----------|--------------|-------|--------------|---------------------|
| % of Response | 58.56 | 11.41 | 11.03 | 7.98 | 3.04 |



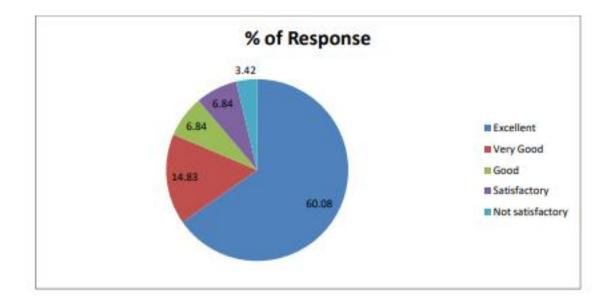
9. Examination and Evaluation process is fair and transparent

| Examination and Evaluation process is fair and transparent | Excellent | Very Good | Good | Satisfactory | Not Satisfactory |
|--|-----------|--------------|------|--------------|---------------------|
| % of Response | 61.60 | 11.41 | 7.60 | 7.22 | 4.18 |



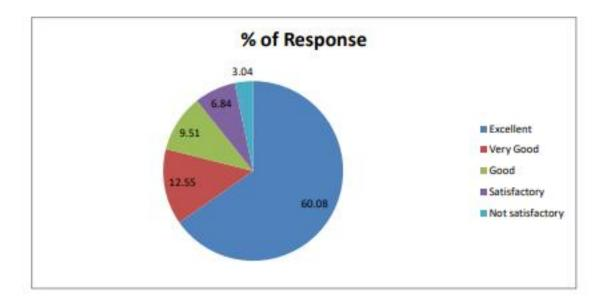
10. Library facilities are adequate

| Library facilities are adequate | Excellent | Very Good | Good | Satisfactory | Not Satisfactory |
|------------------------------------|-----------|--------------|------|--------------|---------------------|
| % of Response | 60.08 | 14.83 | 6.84 | 6.84 | 3.42 |



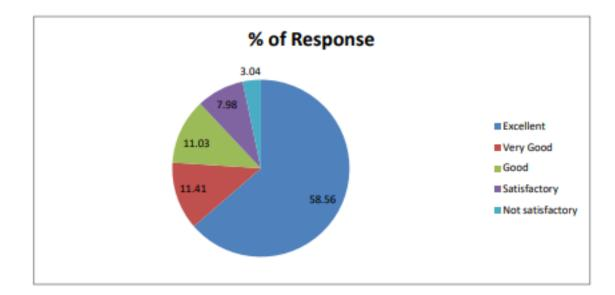
11. Placement facilities are satisfactory

| Placement facilities are satisfactory | Excellent | Very Good | Good | Satisfactory | Not Satisfactory |
|--|-----------|--------------|------|--------------|---------------------|
| % of Response | 60.08 | 12.55 | 9.51 | 6.84 | 3.04 |



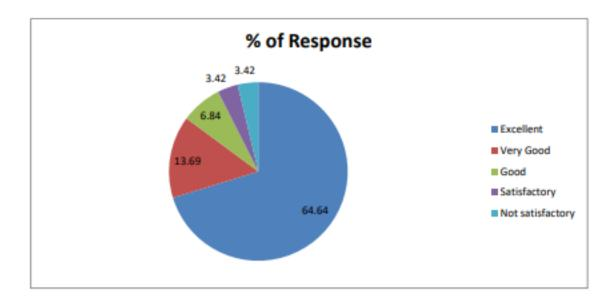
12. Providing industrial visits/ internships

| Providing industrial visits/ internships | Excellent | Very Good | Good | Satisfactory | Not Satisfactory |
|---|-----------|--------------|-------|--------------|---------------------|
| % of Response | 58.56 | 11.41 | 11.03 | 7.98 | 3.04 |



13. Through the present program inputs, are you confident of meeting your future goals

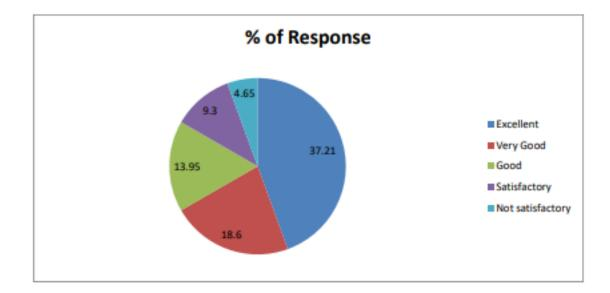
| Through the present program inputs, are you confident of meeting your future goals | Excellent | Very Good | Good | Satisfactory | Not Satisfactory |
|---|-----------|--------------|------|--------------|---------------------|
| % of Response | 64.64 | 13.69 | 6.84 | 3.42 | 3.42 |



FACULTY FEEDBACK

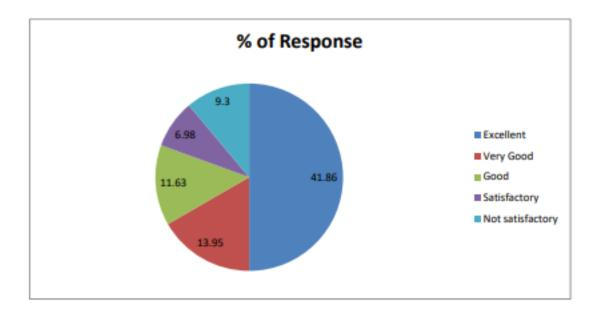
1. Curriculum is based on the needs of the stake holders

| Curriculum is based on the needs of the stake holders | Excellent | Very Good | Good | Satisfactory | Not Satisfactory |
|--|-----------|--------------|-------|--------------|---------------------|
| % of Response | 37.21 | 18.60 | 13.95 | 9.30 | 4.65 |



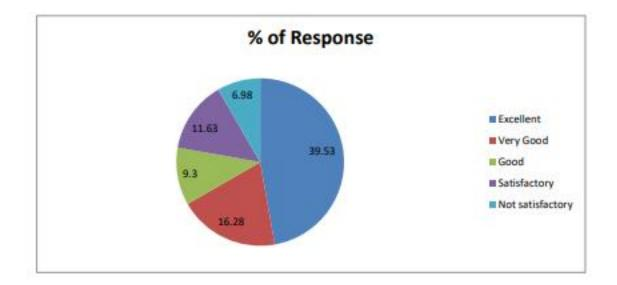
2. Objectives of the syllabus are well defined and clear to teachers & students

| Objectives of the syllabus are well defined and clear to teachers & students | Excellent | Very Good | Good | Satisfactory | Not Satisfactory |
|--|-----------|--------------|-------|--------------|---------------------|
| % of Response | 41.86 | 13.95 | 11.63 | 6.98 | 9.30 |



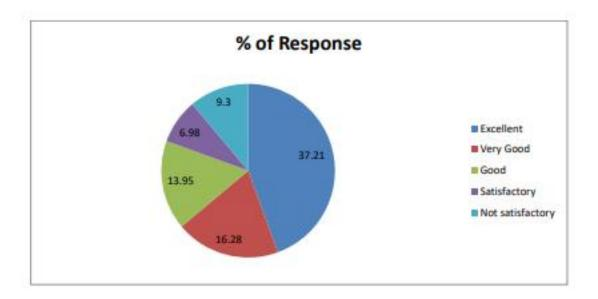
3. Sufficient number of prescribed books are available in the library

| Sufficient number prescribed books available in the library | of are | Excellent | Very Good | Good | Satisfactory | Not Satisfactory |
|---|-----------|-----------|--------------|------|--------------|---------------------|
| % of Response | | 39.53 | 16.28 | 9.30 | 11.63 | 6.98 |



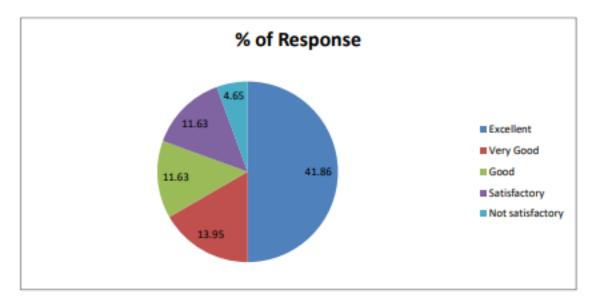
4. Sufficient practical exposure is provided for the theoretical concepts in the courses

| Sufficient practical exposure is provided for the theoretical concepts in the courses | Excellent | Very Good | Good | Satisfactory | Not Satisfactory |
|--|-----------|--------------|-------|--------------|---------------------|
| % of Response | 37.21 | 16.28 | 13.95 | 6.98 | 9.30 |



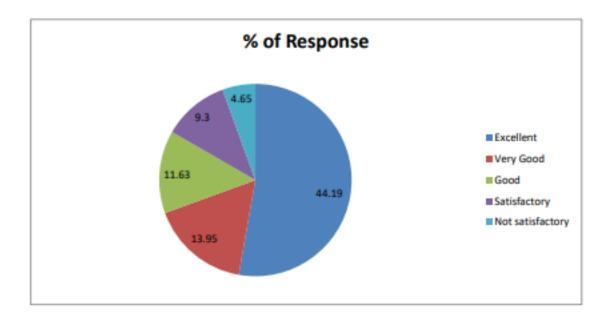
5. The course has good balance between theory & application.

| The course has good balance between theory & application. | Excellent | Very Good | Good | Satisfactory | Not Satisfactory |
|---|-----------|--------------|-------|--------------|---------------------|
| % of Response | 41.86 | 13.95 | 11.63 | 11.63 | 4.65 |



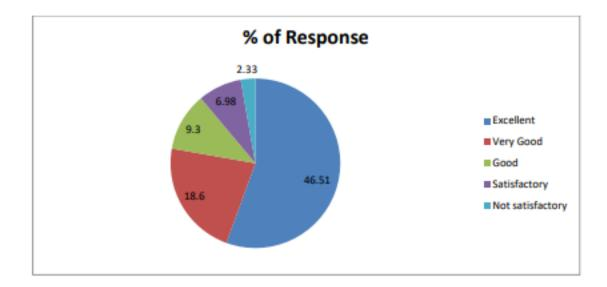
6. The course curriculum provides opportunities to develop employable skill in the student.

| The course curriculum provides opportunities to develop employable skill in the student. | Excellent | Very Good | Good | Satisfactory | Not Satisfactory |
|---|-----------|--------------|-------|--------------|---------------------|
| % of Response | 44.19 | 13.95 | 11.63 | 9.30 | 4.65 |



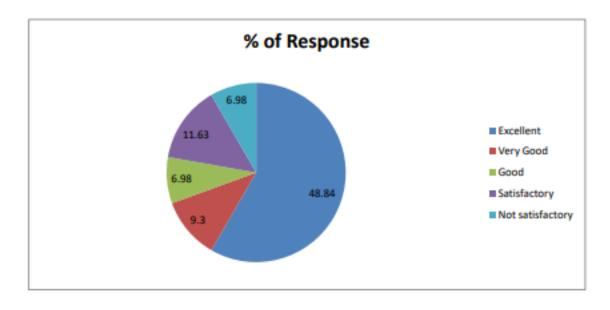
7. Tests and examinations are conducted at appropriate time with proper coverage of syllabus

| Tests and examinations are conducted at appropriate time with proper coverage of syllabus | Excellent | Very Good | Good | Satisfactory | Not Satisfactory |
|--|-----------|--------------|------|--------------|---------------------|
| % of Response | 46.51 | 18.60 | 9.30 | 6.98 | 2.33 |



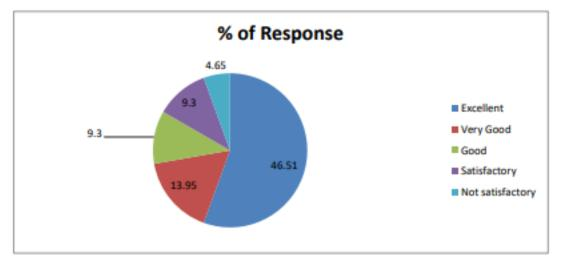
8. Would you have the freedom to adopt new techniques of teaching.

| Would you have the freedom to adopt new techniques of teaching. | Excellent | Very Good | Good | Satisfactory | Not Satisfactory |
|---|-----------|--------------|------|--------------|---------------------|
| % of Response | 48.84 | 9.30 | 6.98 | 11.63 | 6.98 |



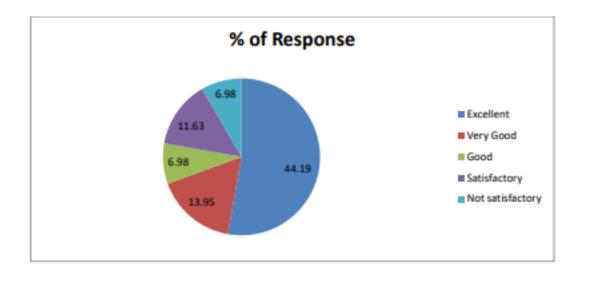
The college provide encouragement to all faculty members to participate in professional development & faculty development programme.

| The college provide encouragement to all faculty members to participate in professional development & faculty development programme. | Excellent | Very Good | Good | Satisfactory | Not Satisfactory |
|---|-----------|--------------|------|--------------|---------------------|
| % of Response | 46.51 | 13.95 | 9.30 | 9.30 | 4.65 |



Research and development facilities are widely extended to all faculty members for research oriented projects.

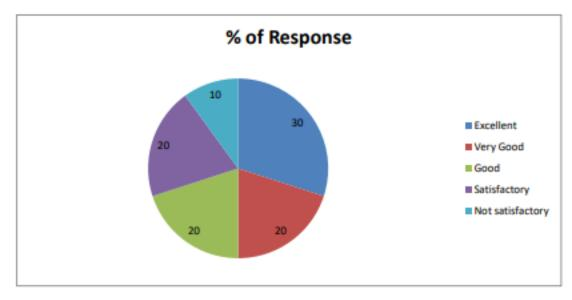
| Research and development facilities are widely extended to all faculty members for research oriented projects. | Excellent | Very Good | Good | Satisfactory | Not Satisfactory |
|--|-----------|--------------|------|--------------|---------------------|
| % of Response | S | 13.95 | 6.98 | 11.63 | 6.98 |



ALUMNI FEEDBACK

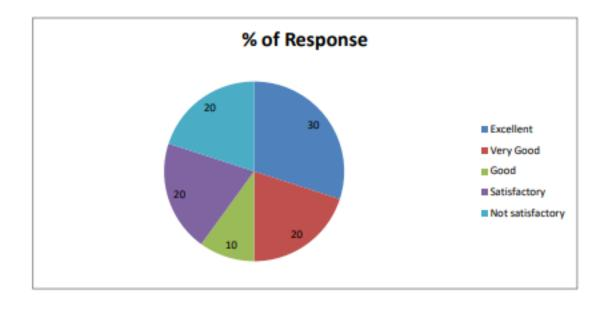
| The Extent to which the curriculum is meeting the industrial and professional needs | Excellent | Very Good | Good | Satisfactory | Not Satisfactory |
|--|-----------|--------------|------|--------------|---------------------|
| % of Response | 30 | 20 | 20 | 20 | 10 |

1. The Extent to which the curriculum is meeting the industrial and professional needs



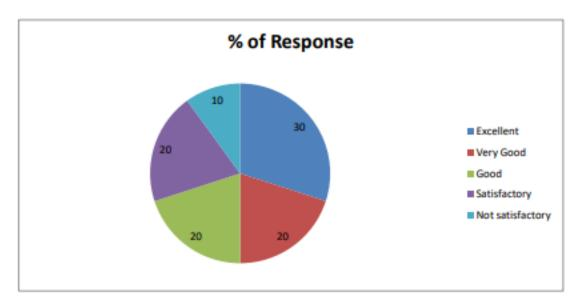
2. How do you rate your acquired knowledge to interrelate with other domain

| How do you rate your acquired knowledge to interrelate with other domain | Excellent | Very Good | Good | Satisfactory | Not Satisfactory |
|---|-----------|--------------|------|--------------|---------------------|
| % of Response | 30 | 20 | 10 | 20 | 20 |



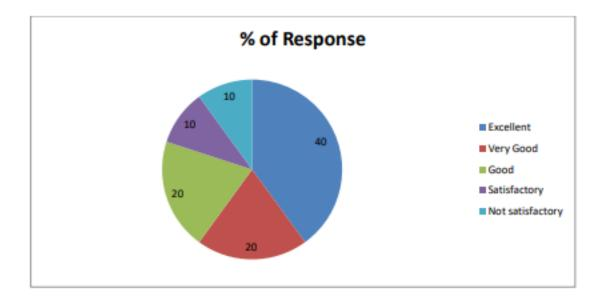
3. How good are the opportunities you got to pursue research in IITs, NITS, Foreign Universities and R&D Organizations

| How good are the opportunities you got to pursue research in IITs, NITS, Foreign Universities and R&D Organizations | Excellent | Very Good | Good | Satisfactory | Not Satisfactory |
|---|-----------|--------------|------|--------------|---------------------|
| % of Response | 30 | 20 | 20 | 20 | 10 |



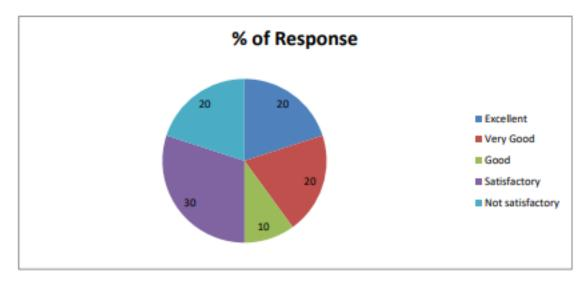
4. Rate your knowledge in designing a product with the knowledge acquired in your course

| Rate your knowledge in designing a product with the knowledge acquired in your course | Excellent | Very Good | Good | Satisfactory | Not Satisfactory |
|--|-----------|--------------|------|--------------|---------------------|
| % of Response | 40 | 20 | 20 | 10 | 10 |



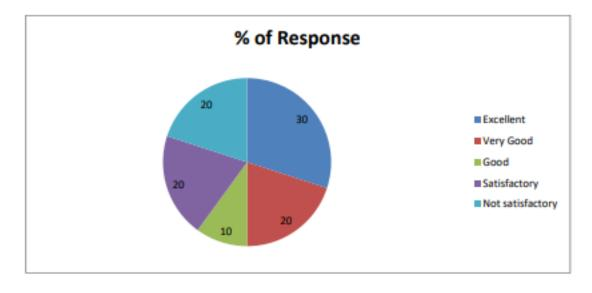
5. To What extent you are updated with evolving trends, tool and Technology in your area of specialization

| To What extent you are updated with evolving trends, tool and Technology in your area of specialization | Excellent | Very Good | Good | Satisfactory | Not Satisfactory |
|---|-----------|--------------|------|--------------|---------------------|
| % of Response | 20 | 20 | 10 | 30 | 20 |



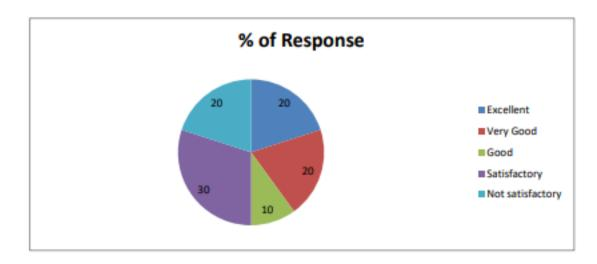
Your involvement and participation in the outreach activities up serving the needy and society at large

| Your involvement and participation in the outreach activities up serving the needy and society at large | Excellent | Very Good | Good | Satisfactory | Not Satisfactory |
|--|-----------|--------------|------|--------------|---------------------|
| % of Response | 30 | 20 | 10 | 20 | 20 |



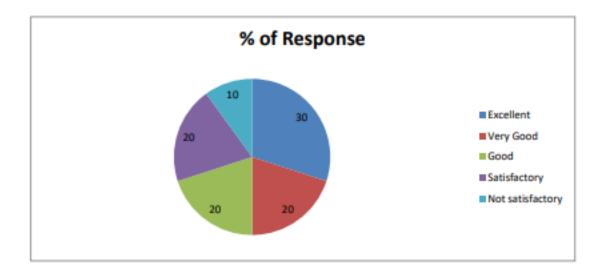
7. How far you could explore the entrepreneurship opportunity in the area of your specialization

| How far you could explore the entrepreneurship opportunity in the area of your specialization | | Very Good | Good | Satisfactory | Not Satisfactory |
|--|----|--------------|------|--------------|---------------------|
| % of Response | 20 | 20 | 10 | 30 | 20 |



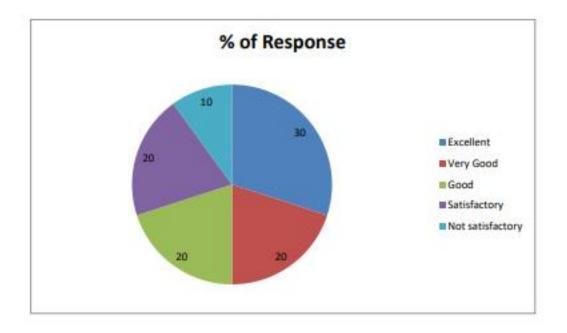
8. How far your experience in different teams in the institute is useful in current profession

| How far your experience in different teams in the institute is useful in current profession | Excellent | Very Good | Good | Satisfactory | Not Satisfactory |
|--|-----------|--------------|------|--------------|---------------------|
| % of Response | 30 | 20 | 20 | 20 | 10 |



9. How do you rate at the acquired managerial and communication skill help your professional growth

| How do you rate at the acquired managerial and communication skill help your professional growth | Excellent | Very Good | Good | Satisfactory | Not Satisfactory |
|---|-----------|--------------|------|--------------|---------------------|
| % of Response | 30 | 20 | 20 | 20 | 10 |



p. P. A. Feedback Cordinator





PRAGATI ENGINEERING COLLEGE

1-378, ADB Road, Surampalem-533437 (Approved by AICTE, Permanently Affiliated to JNTUK, KAKINADA)

DEPARTMENT OF ELECTRONICS AND COMMUNICATION ENGINEERING

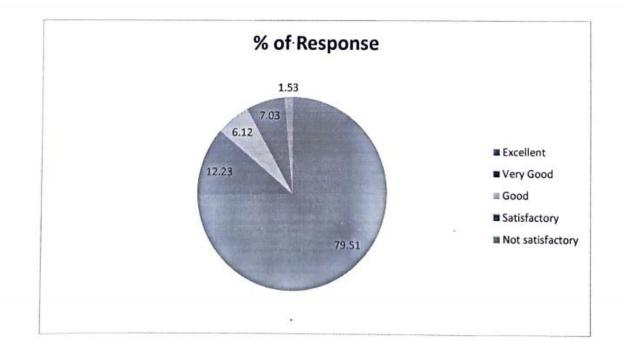
Feedback Analysis on Curriculum Design from Stake holders - 2022-23

The Department collects feedback from its stakeholders to monitor and evaluate its performance quality on curriculum and curriculum related issues. The feedback forms were collected from students on several aspects of curriculum and its learning related issues in terms of quality, competence, skills and professionalism. This feedback also considers other issues like delivery of curriculum by teachers. The report of feedback analysis is submitted to IQAC for necessary action and thereafter the analysis is shared with BoS Committee to take necessary measures and actions as to comply with the issues raised by the Stakeholders in New Curriculum.

STUDENT FEEDBACK

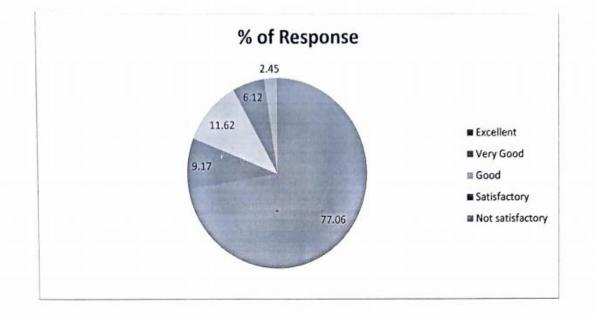
1. How do you rate the syllabus of the courses that you have studied in relation to the competencies expected out of the course

| How do you rate the syllabus of the courses that you have studied in relation to the competencies expected out of the course | Excellent | Very Good | Good | Satisfactory | Not Satisfactory |
|--|-----------|--------------|------|--------------|---------------------|
| % of Response | 79.51 | 12.23 | 6.12 | 7.03 | 1.53 |



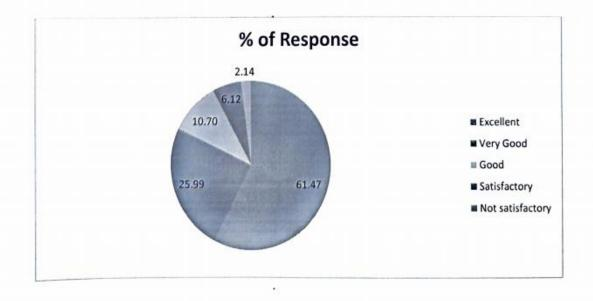
| Syllabus contains necessary technical skills to face the industry needs | Excellent | Very Good | Good | Satisfactory | Not Satisfactory |
|---|-----------|--------------|-------|--------------|---------------------|
| % of Response | 77.06 | 9.17 | 11.62 | 6.12 | 2.45 |





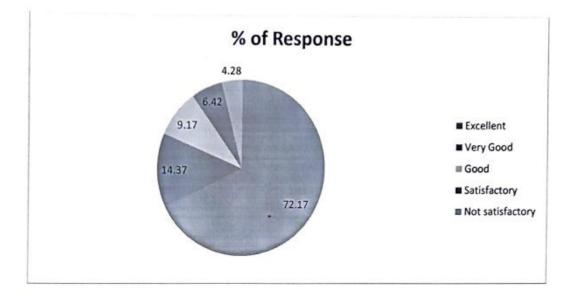
3. Has the curriculum covered all the aspects of the program outcomes

| Has the curriculum covered all the aspects of the program outcomes | Excellent | Very Good | Good | Satisfactory | Not Satisfactory |
|--|-----------|--------------|-------|--------------|---------------------|
| % of Response | 61.47 | 25.99 | 10.70 | 6.12 | 2.14 |



4. How do you rate the electives offered in relation to the Technological Advancements?

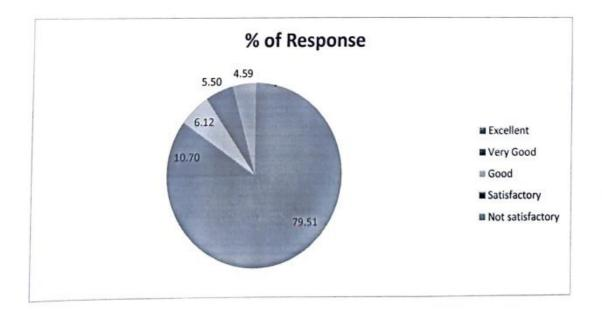
| How do you rate the electives offered in relation to the Technological Advancements? | Excellent | Very Good | Good | Satisfactory | Not Satisfactory |
|---|-----------|--------------|------|--------------|---------------------|
| % of Response | 72.17 | 14.37 | 9.17 | 6.42 | 4.28 |



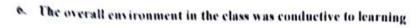
5. Teaching Quality is of high standards

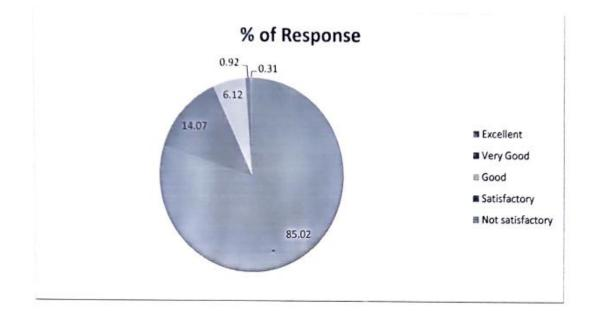
0

| Teaching Quality is of high standards | Excellent | Very Good | Good | Satisfactory | Not Satisfactory |
|---------------------------------------|-----------|--------------|------|--------------|---------------------|
| % of Response | 79.51 | 10.70 | 6.12 | 5.50 | 4.59 |



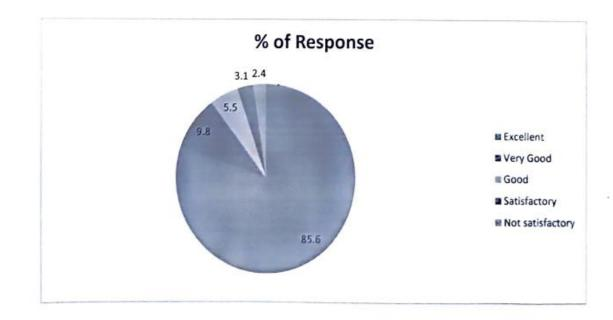
| The overall environment in the class was conductive to learning | | Very Good | Good | Satisfactory | Not Satisfactory |
|---|-------|--------------|------|--------------|---------------------|
| ** of Response | 85.02 | 14.07 | 6.12 | 0.92 | 0.31 |





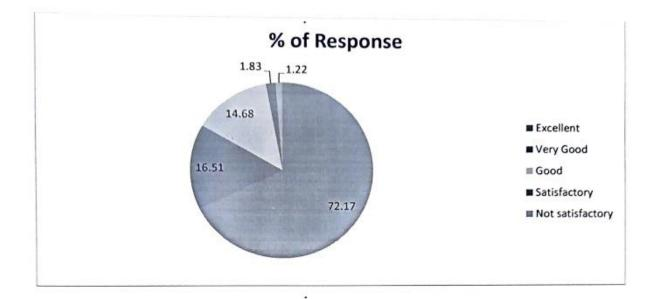
7. Laboratory Facilities are good

| Laboratory Facilities are good | Excellent | Very Good | Good | Satisfactory | Not Satisfactory |
|-----------------------------------|-----------|--------------|------|--------------|---------------------|
| % of Response | 85.63 | 9.79 | 5.50 | 3.06 | 2.45 |



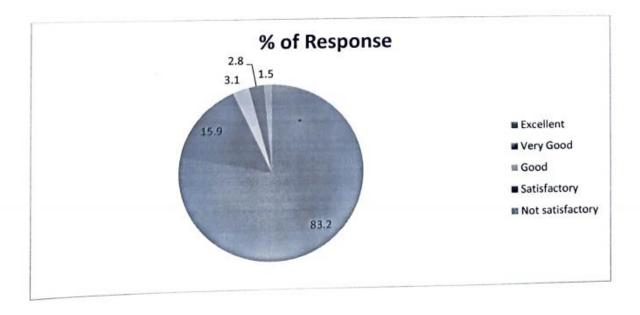
8. Projects/Research Environment is provided

| Projects/Research Environment is provided | Excellent | Very Good | Good | Satisfactory | Not Satisfactory |
|--|-----------|--------------|-------|--------------|---------------------|
| % of Response | 73.17 | 16.54 | | 10000 | Satisfactory |
| response | 72.17 | 16.51 | 14.68 | 1.83 | 1.22 |



9. Examination and Evaluation process is fair and transparent

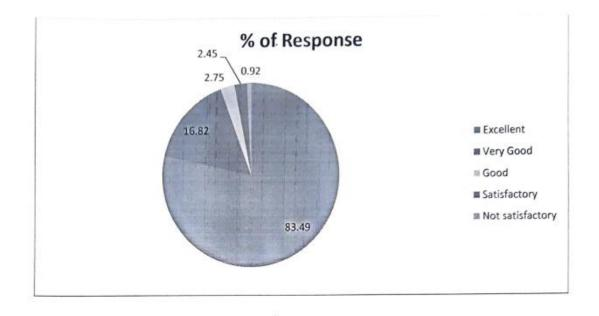
| Examination and Evaluation process is fair and transparent | Excellent | Very Good | Good | Satisfactory | Not Satisfactory |
|--|-----------|--------------|------|--------------|---------------------|
| % of Response | 83.18 | 15.90 | 3.06 | 2.75 | 1.53 |



•

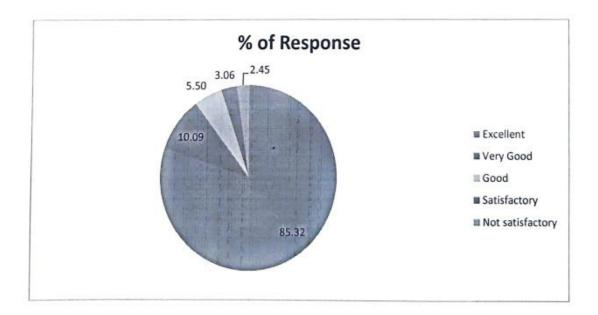
10. Library facilities are adequate

| Library facilities are adequate | Excellent | Very Good | Good | Satisfactory | Not Satisfactory |
|------------------------------------|-----------|--------------|------|--------------|---------------------|
| % of Response | 83.49 | 16.82 | 2.75 | 2.45 | 0.92 |



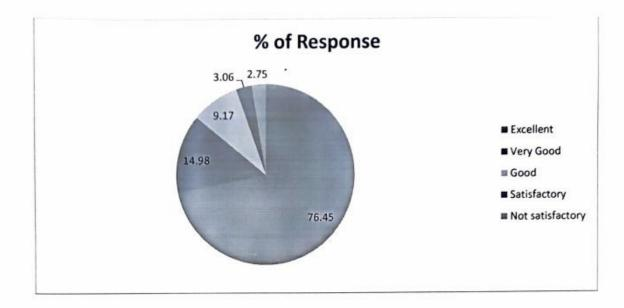
11. Placement facilities are satisfactory

| Placement facilities are satisfactory | Excellent | Very Good | Good | Satisfactory | Not Satisfactory |
|--|-----------|--------------|------|--------------|---------------------|
| % of Response | 85.32 | 10.09 | 5.50 | 3.06 | 2.45 |



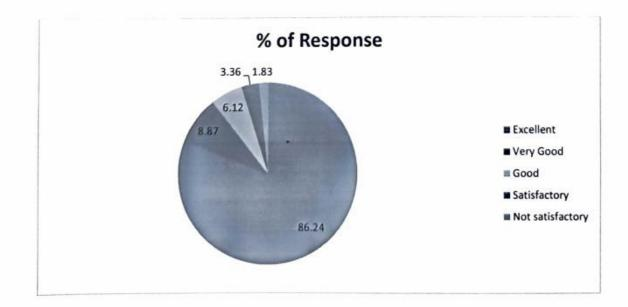
12. Providing industrial visits/ internships

| Providing industrial visits/ internships | Excellent | Very Good | Good | Satisfactory | Not Satisfactory |
|---|-----------|--------------|------|--------------|---------------------|
| % of Response | 76.45 | 14.98 | 9.17 | 3.06 | 2.75 |



13. Through the present program inputs, are you confident of meeting your future goals

| Through the present program inputs, are you confident of meeting your future goals | Excellent | Very Good | Good | Satisfactory | Not Satisfactory |
|---|-----------|--------------|------|--------------|---------------------|
| % of Response | 86.24 | 8.87 | 6.12 | 3.36 | 1.83 |



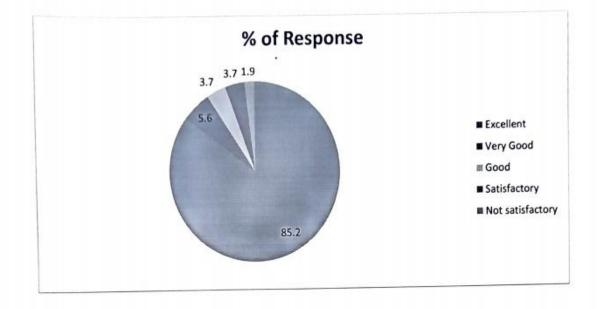
ś

1

FACULTY FEEDBACK

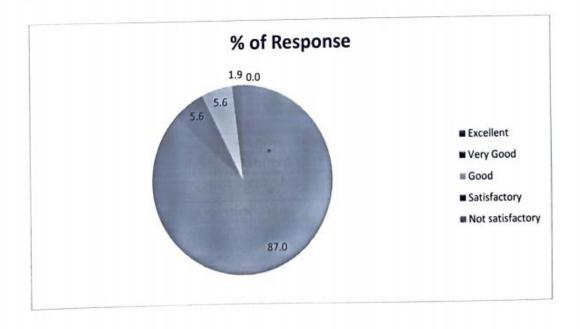
1. Curriculum is based on the needs of the stake holders

| Curriculum is based on the needs of the stake holders | Excellent | Very Good | Good | Satisfactory | Not Satisfactory |
|---|-----------|--------------|------|--------------|---------------------|
| % of Response | 85.19 | 5.56 | 3.70 | 3.70 | 1.85 |



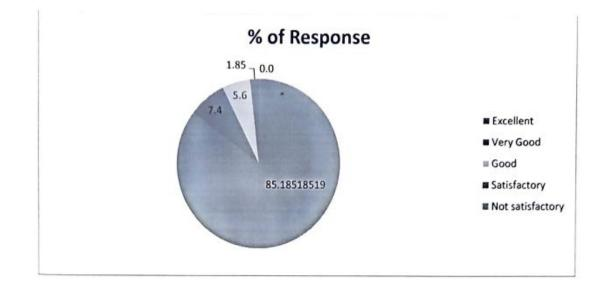
2. Objectives of the syllabus are well defined and clear to teachers & students

| Objectives of the syllabus are well defined and clear to teachers & students | Excellent | Very Good | Good | Satisfactory | Not Satisfactory |
|--|-----------|--------------|------|--------------|---------------------|
| % of Response | 87.04 | 5.56 | 5.56 | 1.85 | 0.00 |



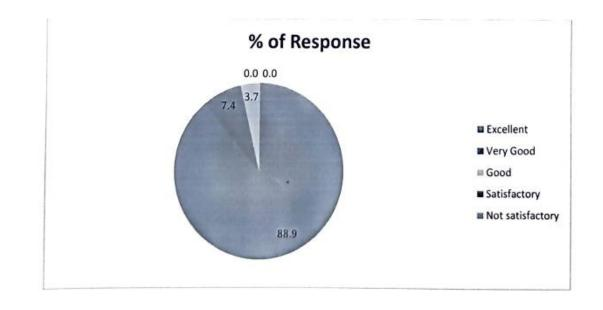
| Sufficient number of prescribed books are available in the library | | Very Good | Good | Satisfactory | Not Satisfactory |
|--|-------|--------------|------|--------------|---------------------|
| % of Response | 85.19 | 7.41 | 5.56 | 1.85 | 0.00 |





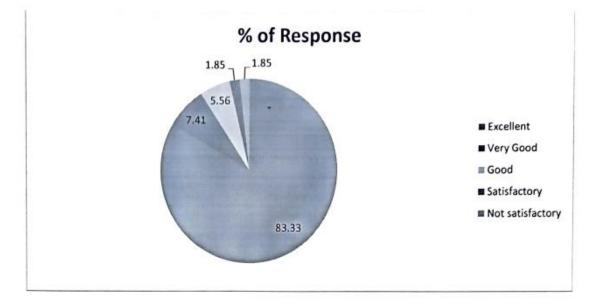
4. Sufficient practical exposure is provided for the theoretical concepts in the courses

| Sufficient practical exposure is provided for the theoretical concepts in the courses | Excellent | Very Good | Good | Satisfactory | Not Satisfactory |
|--|-----------|--------------|------|--------------|---------------------|
| % of Response | 88.89 | 7.41 | 3.70 | 0.00 | 0.00 |



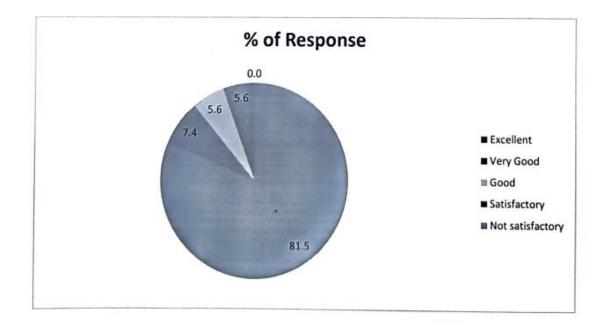
| The course has good balance between theory & application. | Excellent | Very Good | Good | Satisfactory | Not Satisfactory |
|---|-----------|--------------|------|--------------|---------------------|
| % of Response | 83.33 | 7.41 | 5.56 | 1.85 | 1.85 |





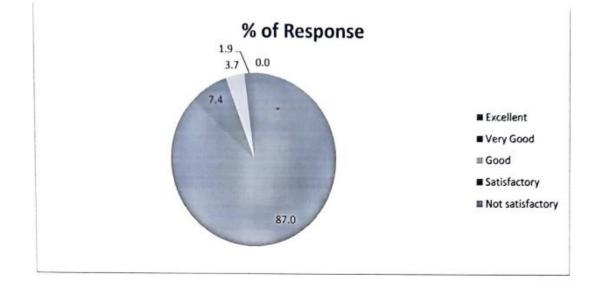
6. The course curriculum provides opportunities to develop employable skill in the student.

| The course curriculum provides opportunities to develop employable skill in the student. | Excellent | Very . Good | Good | Satisfactory | Not Satisfactory |
|---|-----------|----------------|------|--------------|---------------------|
| % of Response | 81.48 | 7.41 | 5.56 | 5.56 | 0.00 |



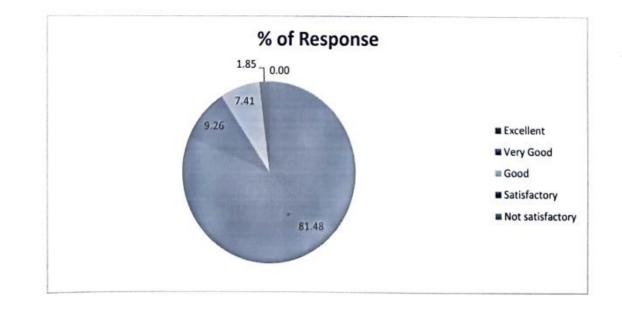
7. Tests and examinations are conducted at appropriate time with proper coverage of syllabus

| Tests and examinations are conducted at appropriate time with proper coverage of syllabus | | Very Good | Good | Satisfactory | Not Satisfactory |
|--|-------|--------------|------|--------------|---------------------|
| % of Response | 87.04 | 7.41 | 3.70 | 1.85 | 0.00 |



8. Would you have the freedom to adopt new techniques of teaching.

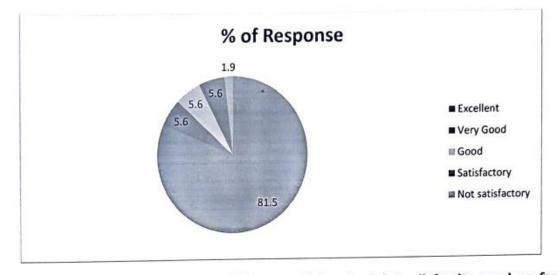
| Would you have the freedom to adopt new techniques of teaching. | Excellent | Very Good | Good | Satisfactory | Not Satisfactory |
|---|-----------|--------------|------|--------------|---------------------|
| % of Response | 81.48 | 9.26 | 7.41 | 1.85 | 0.00 |



•

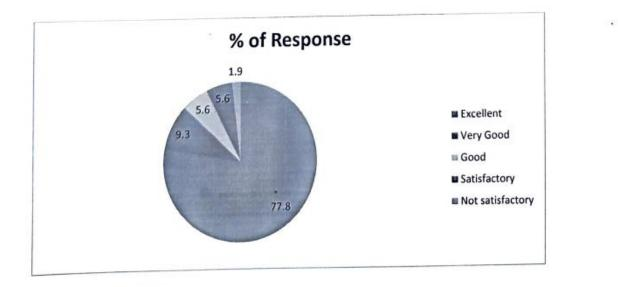
9. The college provide encouragement to all faculty members to participate in professional development & faculty development programme.

| The college provide encouragement to all faculty members to participate in professional development & faculty development programme. | Excellent | Very Good | Good | Satisfactory | Not Satisfactory |
|---|-----------|--------------|------|--------------|---------------------|
| % of Response | 81.48 | 5.56 | 5.56 | 5.56 | 1.85 |



10. Research and development facilities are widely extended to all faculty members for research oriented projects.

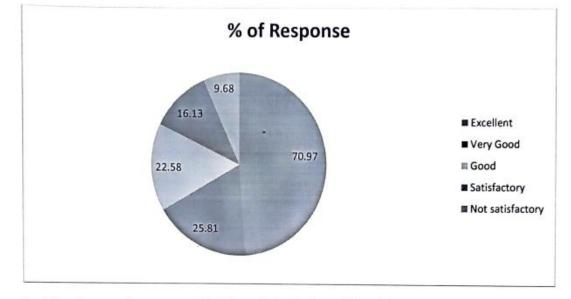
| Research and development facilities are widely extended to all faculty members for research oriented projects. | Excellent | Very Good | Good | Satisfactory | Not Satisfactory |
|--|-----------|--------------|------|--------------|---------------------|
| % of Response | 77.78 | 9.26 | 5.56 | 5.56 | 1.85 |



ALUMNI FEEDBACK

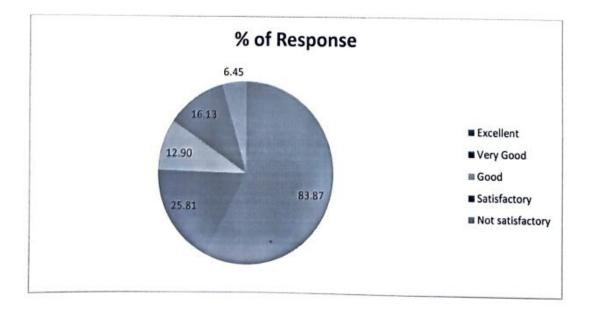
| The Extent to which the curriculum is meeting the industrial and professional needs | Excellent | Very Good | Good | Satisfactory | Not Satisfactory |
|--|-----------|--------------|--------|--------------|---------------------|
| % of Response | 70.968 | 25.806 | 22.581 | 16.129 | 9.6774 |





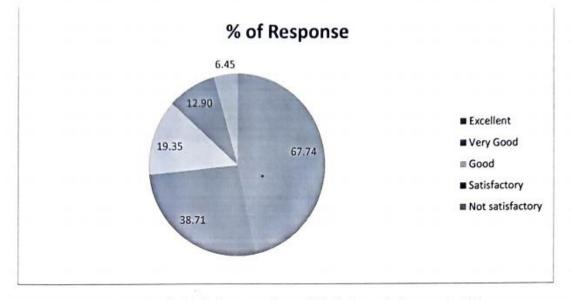
2. How do you rate your acquired knowledge to interrelate with other domain

| How do you rate your acquired knowledge to interrelate with other domain | Excellent | Very Good | Good | Satisfactory | Not Satisfactory |
|---|-----------|--------------|--------|--------------|---------------------|
| % of Response | 83.871 | 25.806 | 12.903 | 16.129 | 6.4516 |



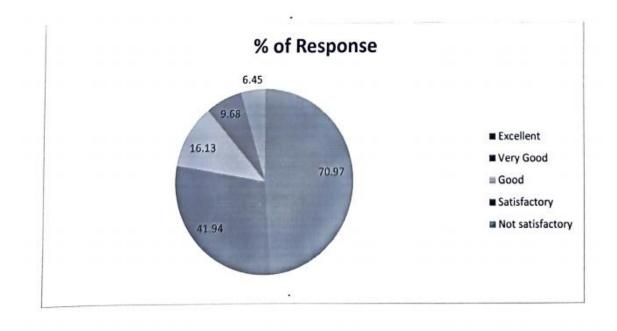
3. How good are the opportunities you got to pursue research in IITs, NITS, Foreign Universities and R&D Organizations

| How good are the opportunities you got to pursue research in IITs, NITS, Foreign Universities and R&D Organizations | Excellent | Very Good | Good | Satisfactory | Not Satisfactory |
|---|-----------|--------------|--------|--------------|---------------------|
| % of Response | 67.742 | 38.71 | 19.355 | 12.903 | 6.4516 |

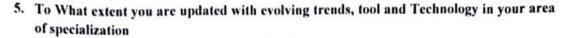


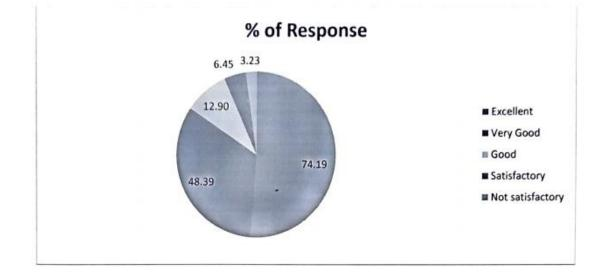
4. Rate your knowledge in designing a product with the knowledge acquired in your course

| Rate your knowledge in designing a product with the knowledge acquired in your course | Excellent | Very Good | Good | Satisfactory | Not Satisfactory |
|--|-----------|--------------|--------|--------------|---------------------|
| % of Response | 70.968 | 41.935 | 16.129 | 9.6774 | 6.4516 |



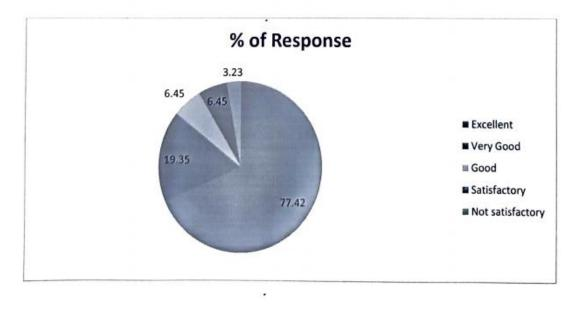
| To What extent you are updated with evolving trends, tool and Technology in your area of specialization | Excellent | . Very Good | Good | Satisfactory | Not Satisfactory |
|---|-----------|----------------|--------|--------------|---------------------|
| % of Response | 74.194 | 48.387 | 12.903 | 6.4516 | 3.2258 |





6. Your involvement and participation in the outreach activities up serving the needy and society at large

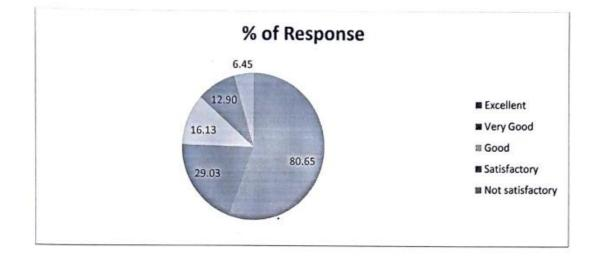
| Your involvement and participation in the outreach activities up serving the needy and society at large | Excellent | Very Good | Good | Satisfactory | Not Satisfactory |
|--|-----------|--------------|--------|--------------|---------------------|
| % of Response | 77.419 | 19.355 | 6.4516 | 6.4516 | 3.2258 |



7. How far you could explore the entrepreneurship opportunity in the area of your specialization

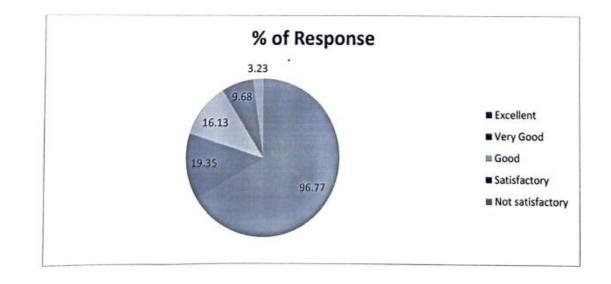
.

| How far you could explore the entrepreneurship opportunity in the area of your specialization | | Very Good | Good | Satisfactory | Not Satisfactory |
|--|--------|--------------|--------|--------------|---------------------|
| % of Response | 80.645 | 29.032 | 16.129 | 12.903 | 6.4516 |



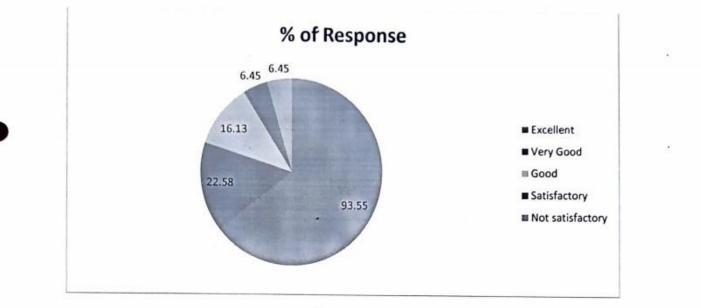
8. How far your experience in different teams in the institute is useful in current profession

| How far your experience in different teams in the institute is useful in current profession | Excellent | Very Good | Good | Satisfactory | Not Satisfactory |
|--|-----------|--------------|--------|--------------|---------------------|
| % of Response | 96.774 | 19.355 | 16.129 | 9.6774 | 3.2258 |



9. How do you rate at the acquired managerial and communication skill help your professional growth

| How do you rate at the acquired managerial and communication skill help your professional growth | Excellent | Very Good | Good | Satisfactory | Not Satisfactory |
|---|-----------|--------------|--------|--------------|---------------------|
| % of Response | 93.548 | 22.581 | 16.129 | 6.4516 | 6.4516 |



Salaja HOD-ECE TIENCINEED

PRAGATI ENGINEERING COLLEGE

1-378, ADB Road, Surampalem-533437 (Approved by AICTE, Permanently Affiliated to JNTUK, KAKINADA)

DEPARTMENT OF COMPUTER SCIENCE AND ENGINEERING

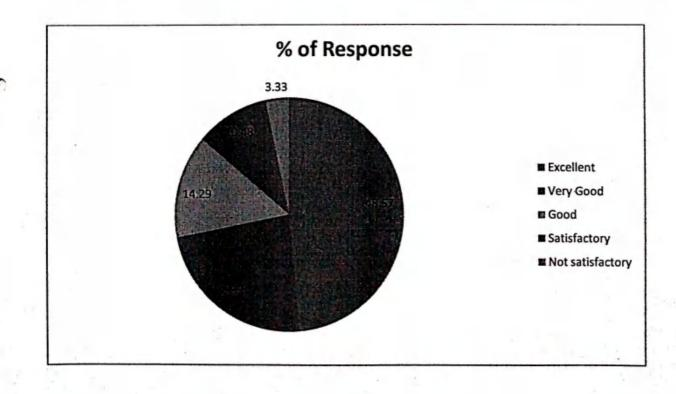
Feedback Analysis on Curriculum Design from Stake holders - 2022-23

The Department collects feedback from its stakeholders to monitor and evaluate its performance quality on curriculum and curriculum related issues. The feedback forms were collected from students on several aspects of curriculum and its learning related issues in terms of quality, competence, skills and professionalism. This feedback also considers other issues like delivery of curriculum by teachers. The report of feedback analysis is submitted to IQAC for necessary action and thereafter the analysis is shared with BoS Committee to take necessary measures and actions as to comply with the issues raised by the Stakeholders in New Curriculum.

STUDENT FEEDBACK

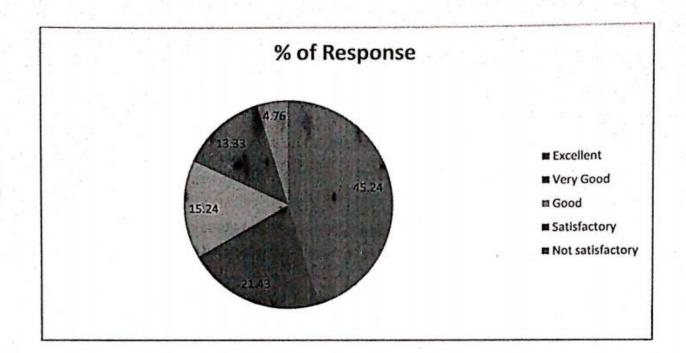
1. How do you rate the syllabus of the courses that you have studied in relation to the competencies expected out of the course

| How do you rate the syllabus of the courses that you have studied in relation to the competencies expected out of the course | Excellent | Very Good | Good | Satisfactory | Not Satisfactory |
|--|-----------|--------------|-------|--------------|---------------------|
| % of Response | 48.57 | 23.33 | 14.29 | 10.48 | 3.33 |



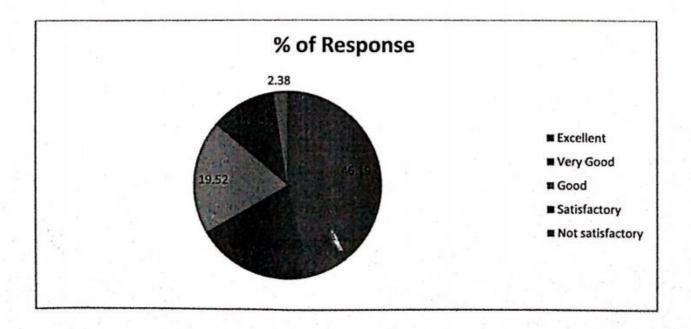
2. Syllabus contains necessary technical skills to face the industry needs

| Syllabus contains necessary technical skills to face the industry needs | Excellent | Very Good | Good | Satisfactory | Not Satisfactory |
|---|-----------|--------------|-------|--------------|---------------------|
| % of Response | 45.24 | 21.43 | 15.24 | 13.33 | 4.76 |



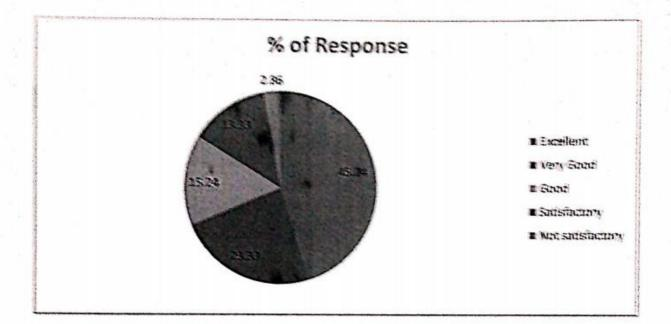
3. Has the curriculum covered all the aspects of the program outcomes

| Has the curriculum covered all the aspects of the program outcomes | Transfer Letter William | Very Good | Good | Satisfactory | Not Satisfactory |
|--|-------------------------|--------------|-------|--------------|---------------------|
| % of Response | 46.19 | 20.48 | 19.52 | 11.43 | 2.38 |



4. How do you rate the electives offered in relation to the Technological Advancements."

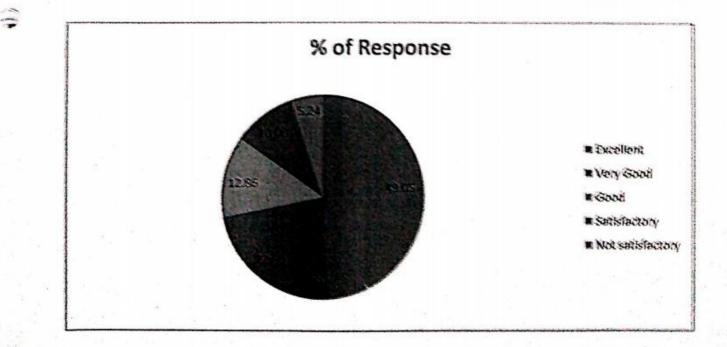
| them do you rate the observes offered in rolation to the Technological Advancements? | Excellent | Very Good | Gand | Satisfactory | Not Satisfactory |
|---|-----------|--------------|-------|--------------|---------------------|
| and success to a | 45.24 | 21.33 | 15.24 | 13.33 | 2.3th |



5. Teaching Quality is of high standards

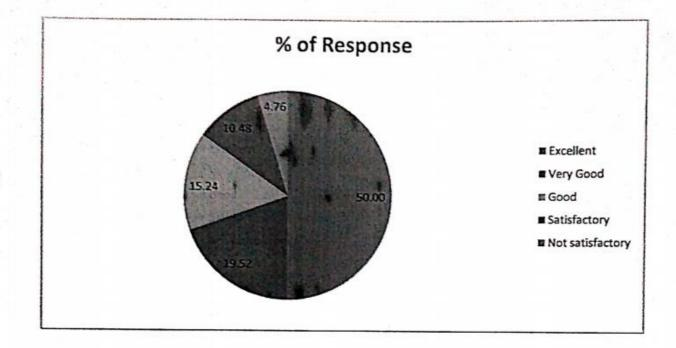
-

| Teaching Quality is of high standards | Excellent | Very Good | Good | Satisfactory | Not Satisfactory |
|---------------------------------------|-----------|--------------|-------|--------------|---------------------|
| % of Response | 49.05 | 22.86 | 12.86 | 10.00 | 5.24 |



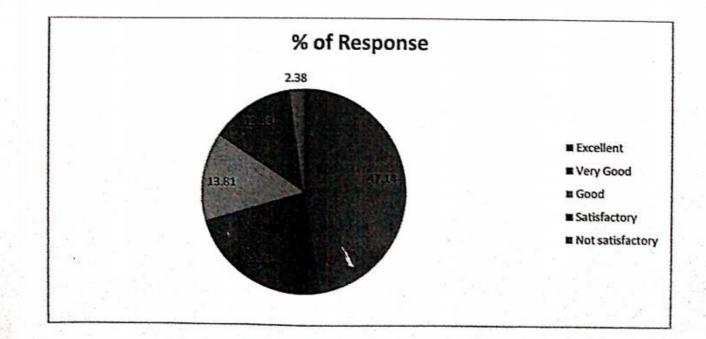
6. The overall environment in the class was conductive to learning

| The overall environment in the class was conductive to learning | Excellent | Very Good | Good | Satisfactory | Not Satisfactory |
|---|-----------|--------------|-------|--------------|---------------------|
| % of Response | 50.00 | 19.52 | 15.24 | 10.48 | 4.76 |



7. Laboratory Facilities are good

| Laboratory Facilities are good | Excellent | Very Good | Good | Satisfactory | Not Satisfactory |
|-----------------------------------|-----------|--------------|-------|--------------|---------------------|
| % of Response | 47.14 | 23.33 | 13.81 | 13.33 | 2.38 |

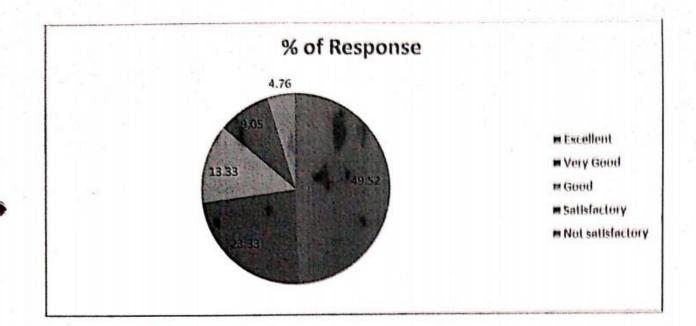


3

-

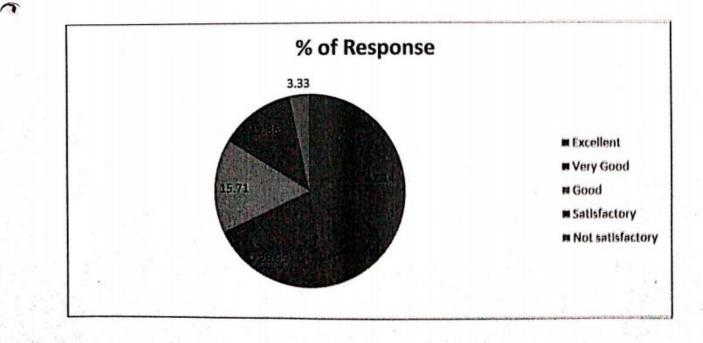
8. Projects/Research Environment is provided

| Projects/Research Environment is provided | Excellent | Very Good | Good | Satisfactory | Nut Satisfactory |
|--|-----------|--------------|-------|--------------|---------------------|
| % of Response | 49.52 | 23.33 | 13.33 | 9.05 | 4.76 |



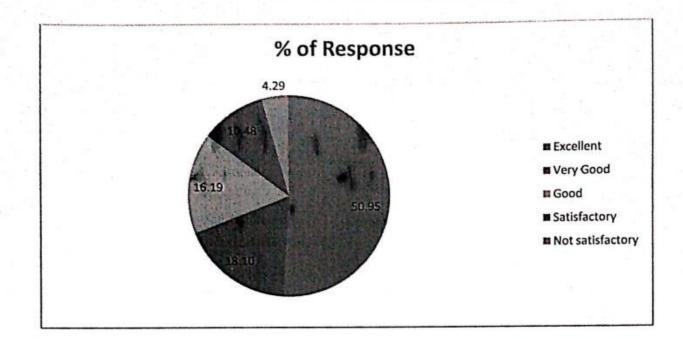
9. Examination and Evaluation process is fair and transparent

| Examination and Evaluation process is fair and transparent | Excellent | Very Good | Good | Satisfactory | Not Satisfactory |
|--|-----------|--------------|-------|--------------|---------------------|
| % of Response | 47.14 | 20.95 | 15.71 | 12.86 | 3.33 |



10. Library facilities are adequate

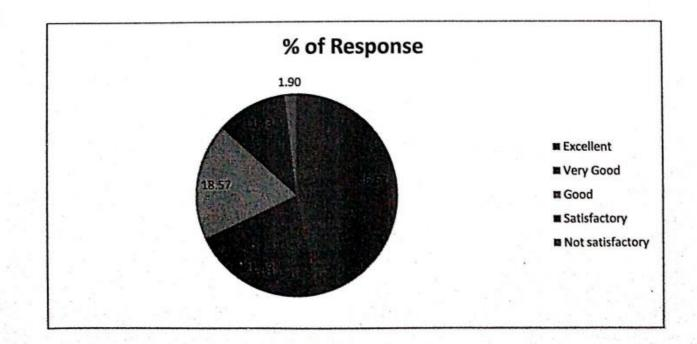
| Library facilities are adequate | Excellent | Very Good | Good | Satisfactory | Not Satisfactory |
|------------------------------------|-----------|--------------|-------|--------------|---------------------|
| % of Response | 50.95 | 18.10 | 16.19 | 10.48 | 4.29 |



11. Placement facilities are satisfactory

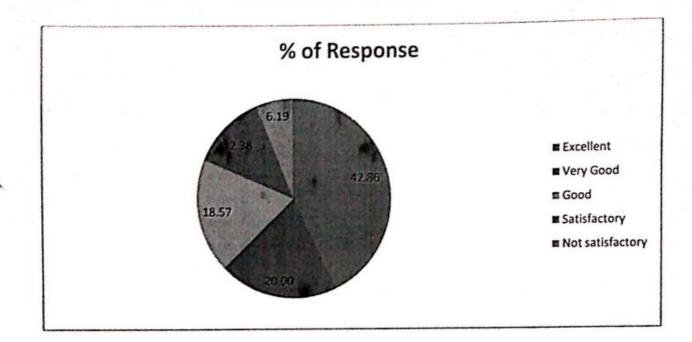
1

| Placement facilities are satisfactory | Excellent | Very Good | Good | Satisfactory | Not Satisfactory |
|--|-----------|--------------|-------|-----------------------|---------------------|
| % of Response | 46.67 | 21.43 | 18.57 | Satisfactory 11.43 | 1.90 |



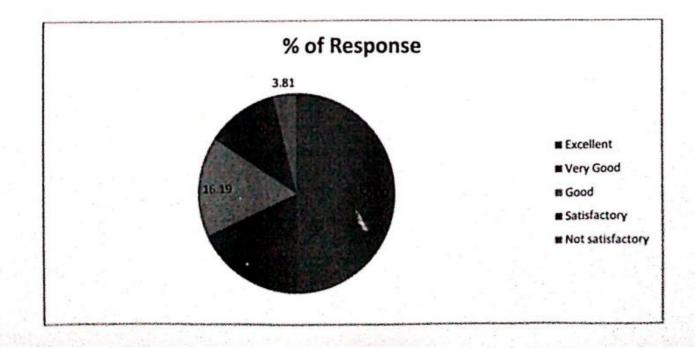
12. Providing industrial visits/ internships

| Providing industrial visits/ internships | Excellent | Very Good | Good | Satisfactory | Not Satisfactory |
|---|-----------|--------------|-------|--------------|---------------------|
| % of Response | 42.86 | 20.00 | 18.57 | 12.38 | 6.19 |



13. Through the present program inputs, are you confident of meeting your future goals

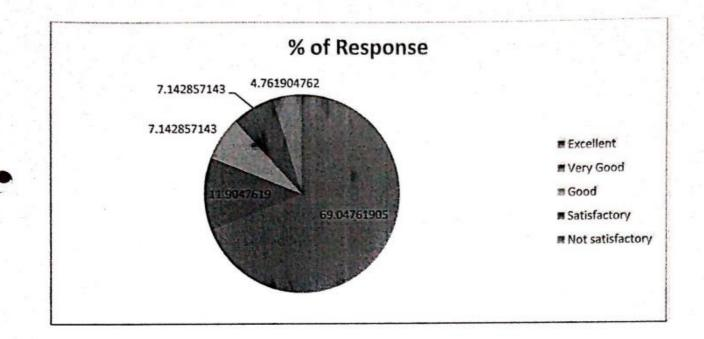
| Through the present program inputs, are you confident of meeting your future goals | Excellent | Very Good | Good | Satisfactory | Not Satisfactory |
|---|-----------|--------------|-------|--------------|---------------------|
| % of Response | 50.00 | 18.10 | 16.19 | 11.90 | 3.81 |



FACULTY FEEDBACK

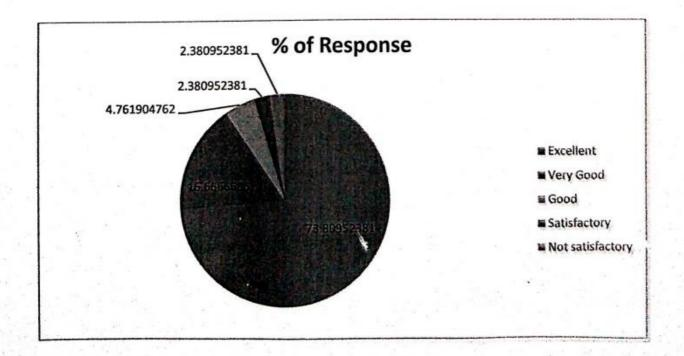
1. Curriculum is based on the needs of the stake holders

| Curriculum is based on the needs of the stake holders | Excellent | Very Good | Good | Satisfactory | Not Satisfactory |
|---|-----------|--------------|------|--------------|---------------------|
| % of Response | 69.05 | 11.90 | 7.14 | 7.14 | 4.76 |



2. Objectives of the syllabus are well defined and clear to teachers & students

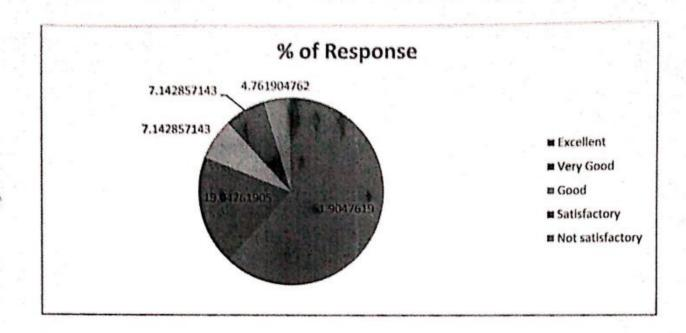
| Objectives of the syllabus are well defined and clear to teachers & students | Constant in a state of the second second | Very Good | Good | Satisfactory | Not Satisfactory |
|--|--|--------------|------|--------------|---------------------|
| % of Response | 73.81 | 16.67 | 4.76 | 2.38 | 2.38 |



-

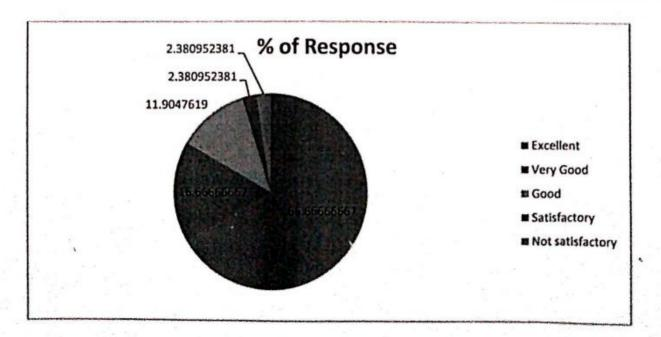
3. Sufficient number of prescribed books are available in the library

| Sufficient number of prescribed books are available in the library | Excellent | Very Good | Good | Satisfactory | Not Satisfactory |
|--|-----------|--------------|------|--------------|---------------------|
| % of Response | 61.90 | 19.05 | 7.14 | 7.14 | 4.76 |



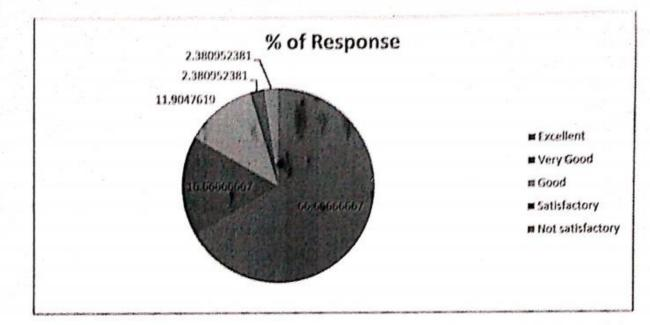
4. Sufficient practical exposure is provided for the theoretical concepts in the courses

| Sufficient practical exposure is provided for the theoretical concepts in the courses | Excellent | Very Good | Good | Satisfactory | Not Satisfactory |
|--|-----------|--------------|-------|--------------|---------------------|
| % of Response | 66.67 | 16.67 | 11.90 | 2.38 | 2.38 |



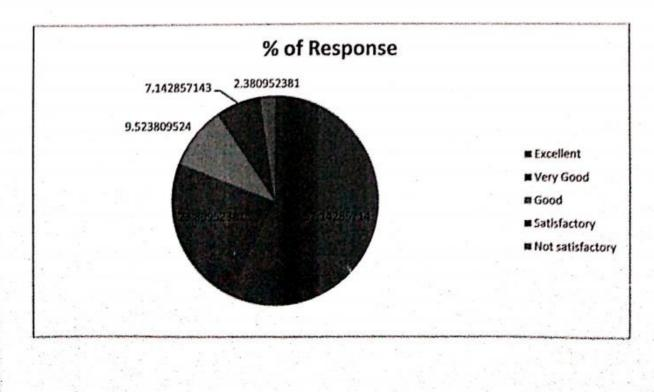
5. The course has good balance between theory & application,

| The course has good balance between theory & application. | Excellent | Very Good | Good | Satisfactory | Not Satisfactory |
|---|-----------|--------------|-------|--------------|---------------------|
| % of Response | 66.67 | 16,67 | 11,90 | 2.38 | 2.38 |



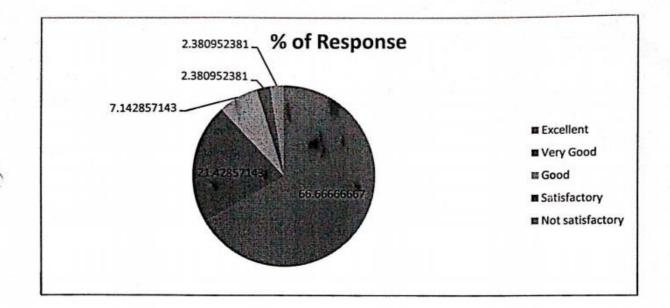
6. The course curriculum provides opportunities to develop employable skill in the student.

| The course curriculum provides opportunities to develop employable skill in the student. | Excellent | Very Good | Good | Satisfactory | Not Satisfactory |
|---|-----------|--------------|------|--------------|---------------------|
| % of Response | 57.14 | 23.81 | 9.52 | 7.14 | 2.38 |



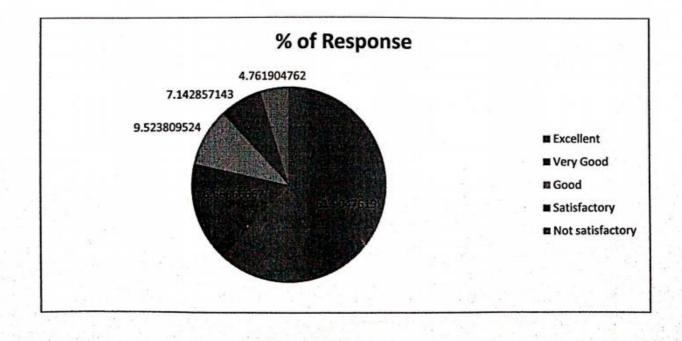
7. Tests and examinations are conducted at appropriate time with proper coverage of syllabus

| Tests and examinations are conducted at appropriate time with proper coverage of syllabus | Excellent | Very Good | Good | Satisfactory | Not Satisfactory |
|--|-----------|--------------|------|--------------|---------------------|
| % of Response | 66.67 | 21.43 | 7.14 | 2.38 | 2.38 |



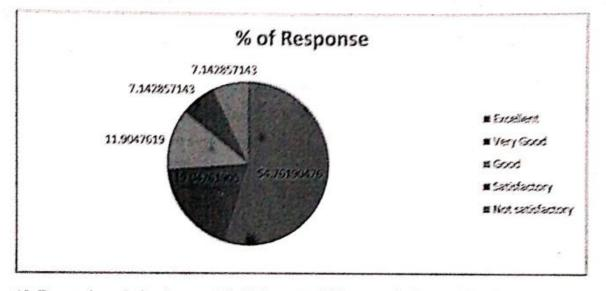
8. Would you have the freedom to adopt new techniques of teaching.

| Would you have the freedom to adopt new techniques of teaching. | Excellent | Very Good | Good | Satisfactory | Not Satisfactory |
|---|-----------|--------------|------|--------------|---------------------|
| % of Response | 61.90 | 16.67 | 9.52 | 7.14 | 4.76 |



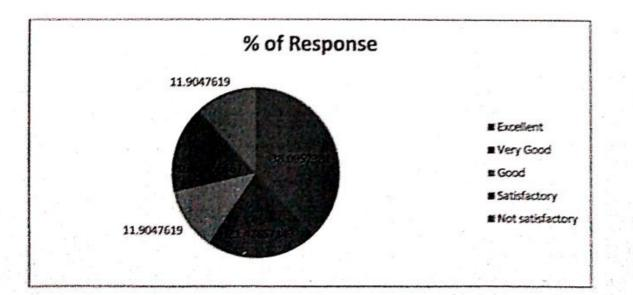
9. The college provide encouragement to all faculty members to participate in professional development & faculty development programme.

| The college provide encouragement to all faculty members to participate in professional development & faculty development programme. | Excellent | Very Good | Good | Satisfactory | Not Satisfactory |
|---|-----------|--------------|-------|--------------|---------------------|
| % of Response | 54.76 | 19.05 | 11.90 | 7.14 | 7.14 |



10. Research and development facilities are widely extended to all faculty members for research oriented projects.

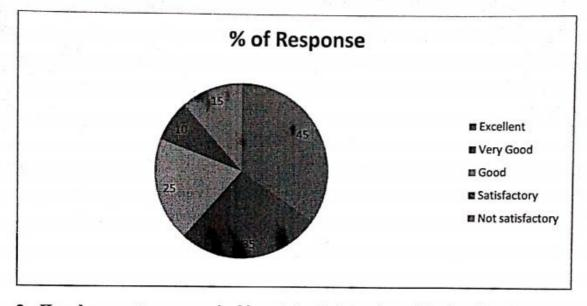
| Research and development facilities are widely extended to all faculty members for research oriented projects. | Excellent | Very Good | Good | Satisfactory | Not Satisfactory |
|--|-----------|--------------|-------|--------------|---------------------|
| % of Response | 38.10 | 21.43 | 11.90 | 16.67 | 11.90 |



ALUMNI FEEDBACK

| The Extent to which the curriculum is meeting the industrial and professional needs | Excellent | Very Good | Good | Satisfactory | Not Satisfactory |
|--|-----------|--------------|------|--------------|---------------------|
| % of Response | 45 | 35 | 25 | 10 | 15 |

1. The Extent to which the curriculum is meeting the industrial and professional needs

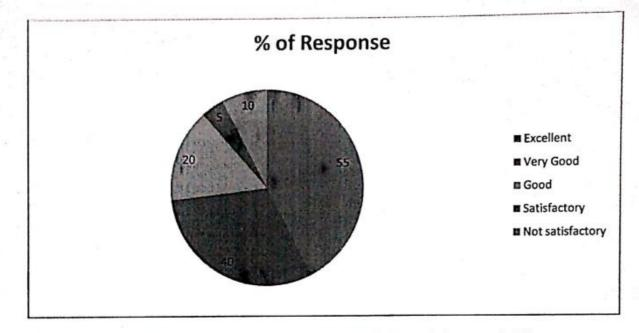


2. How do you rate your acquired knowledge to interrelate with other domain

| How do you rate your acquired knowledge to interrelate with other domain | Excellent | Very Good | Good | Satisfactory | Not Satisfactor |
|---|-----------|--------------|------|---|--------------------|
| % of Response | 50 | 30 | 30 | 10 | 10 |
| | % of Re | sponse | | | |
| | | | | | |
| | | | | Excellent | |
| | | | | ■ Excellent ■ Very Good | |
| 30 | | | | | |
| 3012 | | | | ■ Very Good ■ Good ■ Satisfactory | |
| 30 | | | | ■ Very Good ■ Good | οτγ |

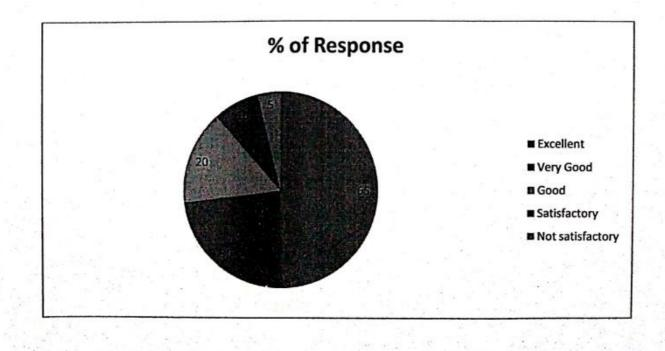
3. How good are the opportunities you got to pursue research in IITs, NITS, Foreign Universities and R&D Organizations

| How good are the opportunities you got to pursue research in IITs, NITS, Foreign Universities and R&D Organizations | Excellent | Very Good | Good | Satisfactory | Sec. 19 |
|---|-----------|--------------|------|--------------|---------|
| % of Response | 55 | 40 | 20 | 5 | 10 |



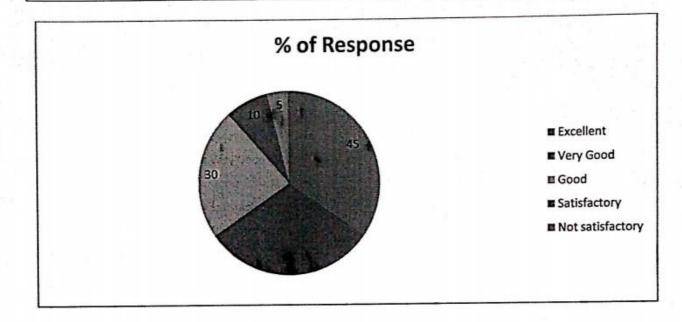
4. Rate your knowledge in designing a product with the knowledge acquired in your course

| Rate your knowledge in designing a product with the knowledge acquired in your course | Excellent | Very Good | Good | Satisfactory | Not Satisfactory |
|--|-----------|--------------|------|--------------|---------------------|
| % of Response | 65 | 30 | 20 | 10 | 5 |



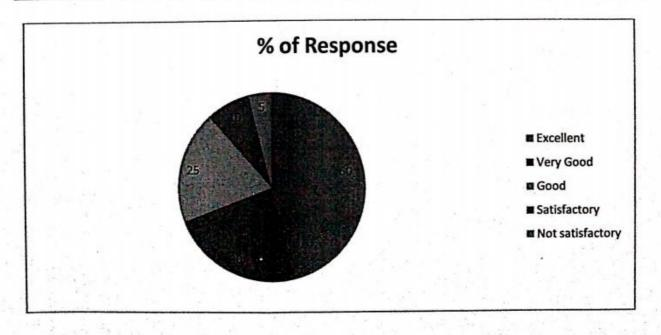
5. To What extent you are updated with evolving trends, tool and Technology in your area of specialization

| To What extent you are updated with evolving trends, tool and Technology in your area of specialization | Excellent | Very Good | Good | Satisfactory | Not Satisfactory |
|---|-----------|--------------|------|--------------|---------------------|
| % of Response | 45 | 40 | 30 | 10 | 5 |



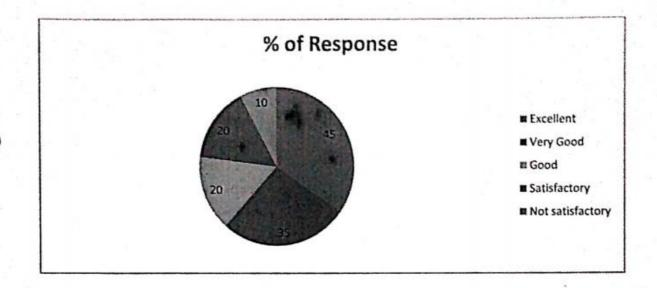
6. Your involvement and participation in the outreach activities up serving the needy and society at large

| Your involvement and participation in the outreach activities up serving the needy and society at large | Excellent | Very Good | Good | Satisfactory | Not Satisfactory |
|--|-----------|--------------|------|--------------|---------------------|
| % of Response | 60 | 30 | 25 | 10 | 5 |



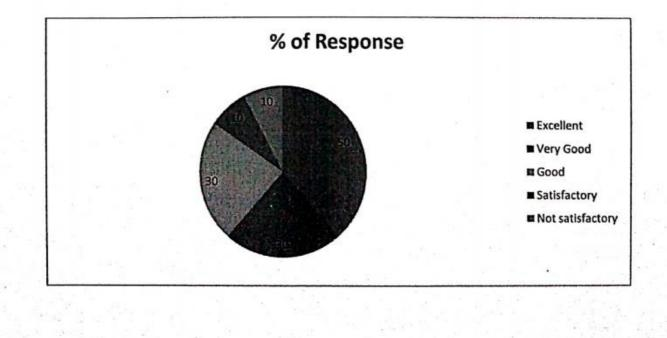
7. How far you could explore the entrepreneurship opportunity in the area of your specialization

| How far you could explore the entrepreneurship opportunity in the area of your specialization | Excellent | Very Good | Good | Satisfactory | Not Satisfactory |
|--|-----------|--------------|------|--------------|---------------------|
| % of Response | 45 | 35 | 20 | 20 | 10 |



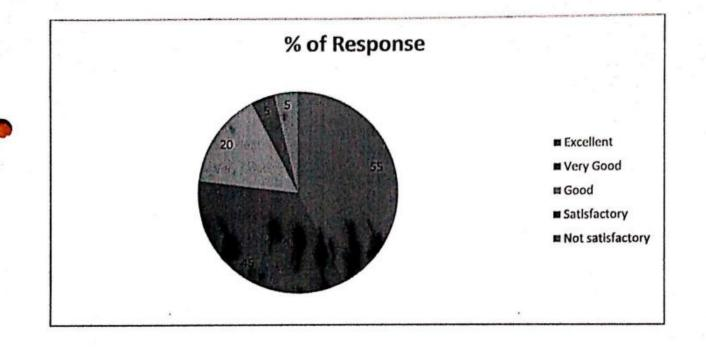
8. How far your experience in different teams in the institute is useful in current profession

| How far your experience in different teams in the institute is useful in current profession | Excellent | Very Good | Good | Satisfactory | Not Satisfactory |
|--|-----------|--------------|------|--------------|---------------------|
| % of Response | 50 | 30 | 30 | 10 | 10 |



9. How do you rate at the acquired managerial and communication skill help your professional growth

| How do you rate at the acquired managerial and communication skill help your professional growth | | Very Good | Good | Satisfactory | Not Satisfactory |
|---|----|--------------|------|--------------|---------------------|
| % of Response | 55 | 45 | 20 | 5 | 5 |







(Autonomous) ADB Road, Surampalem, E.G.DL, A.P. – 533 437 (Approved by AICTE, Permanently Affiliated to JNTUK, Kakinada) (Recognized by UGC Under Sections 2(f) and 12 (B) of UGC act, 1956) Ph: 08852 – 252233, 34. Website: www.pragati.ac.in

DEPARTMENT OF INFORMATION TECHNOLOGY

Action Taken Report On Curriculum Design from Stake holders - 2022-23

Feedback from Students:

| S.No | Suggestions | Action Taken |
|------|---|---|
| 1 | Awareness on self employability and technocratic skills | Guest lectures/ talks by budding entrepreneurs will be conducted to motivate the students. As a core course, Entrepreneurship Development will be incorporated in the final semester (as per AICTE). |
| 2 | Offering internship courses to be increased | Students offered with more no of internships, were encouraged to register for certification courses |
| 3 | Need to give more emphasis on projects | Exposure to latest projects was given and the same reflected in curriculum |

AL Gargeston



(Autonomous)

ADB Road, Surampalem, E.G.Dt., A.P. – 533 437 (Approved by AICTE, Permanently Affiliated to JNTUK, Kakinada) (Recognized by UGC Under Sections 2(f) and 12 (B) of UGC act, 1956) Ph: 08852 – 252233, 34. Website: www.pragati.ac.in

Feedback from Faculty:

| S.No | Suggestions | Action Taken |
|------|--|--|
| 1 | Usage of modern teaching aids need to be increased | Faculty members encouraged to use modern teaching aids like PPT, Web-resources. |
| 2 | Students should be familiar with recent advances in the field of study. | It was decided that the curriculum will be updated, incorporating few subjects with the recent advances |
| 3 | Faculties suggested incorporation of virtual / e learning content. | The department will focus on the usage of e- content and its development. |

TKTUOGENLEUNI



(Autonomous) ADB Read, Surampalem, E.G.Dt., A.P. - 533.437 (Approved by AICTE, Permanently Affiliated to INITUK, Kalemada) (Recognized by UGC Under Sections 2(f) and 12 (B) of UGC act. 1956) Ph: 08852 - 252233, 34 Website: www.pragati.ac.in

Feedback from Alumni:

| S.No | Suggestions | Action Taken |
|------|---|--|
| 1 | Latest technologies according to the industry demand need be included in the curriculum | Incorporation of new technologies as elective courses and professional electives stressing current tools, methodologies and softwares. |
| 2 | Industry related courses to be introduced | Concerns have been discussed and respective courses like DevOps was introduced |
| 3 | Problem statements for projects with current technologies must be provided | Problem statements being provided from latest research articles published in IEEE and other such reputed Journals |

HoD-IT HOD



(Autonomous) ADB Road, Surampalem, E.G.Dt., A.P. – 533 437 (Approved by AICTE, Permanently Affiliated to JNTUK, Kakinada) (Recognized by UGC Under Sections 2(f) and 12 (B) of UGC act, 1956) Ph: 08852 – 252233, 34. Website: www.pragati.ac.in

DEPARTMENT OF INFORMATION TECHNOLOGY

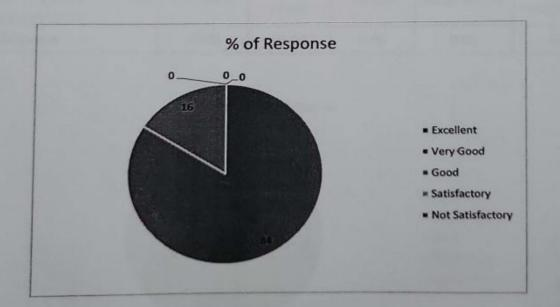
Feedback Analysis on Curriculum Design from Stake holders - 2022-23

The Department collects feedback from its stakeholders to monitor and evaluate its performance quality on curriculum and curriculum related issues. The feedback forms were collected from students on several aspects of curriculum and its learning related issues in terms of quality, competence, skills and professionalism. This feedback also considers other issues like delivery of curriculum by teachers. The report of feedback analysis is submitted to IQAC for necessary action and thereafter the analysis is shared with BoS Committee to take necessary measures and actions as to comply with the issues raised by the Stakeholders in New Curriculum.

STUDENT FEEDBACK

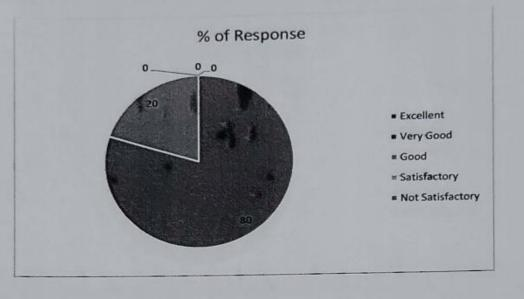
1. How do you rate the syllabus of the courses that you have studied in relation to the competencies expected out of the course

| How do you rate the syllabus of the courses that you have studied in relation to the competencies expected out of the course | Excellent | Very Good | Good | Satisfactory | Not Satisfactory |
|--|-----------|--------------|------|--------------|---------------------|
| % of Response | 84.00 | 16.00 | 0.00 | 0.00 | 0.00 |



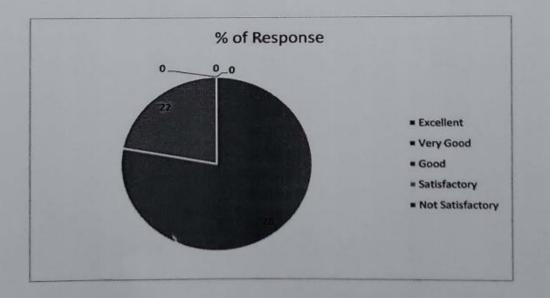
| Syllabus contains necessary technical skills to face the | Excellent | Very Good | Good | Satisfactory | Not Satisfactory |
|--|-----------|-----------------|------|--------------|---------------------|
| industry needs | | a ne galance na | | 0.00 | 0.00 |
| % of Response | 80.00 | 20.00 | 0.00 | 0.00 | 5.00 |

2. Syllabus contains necessary technical skills to face the industry needs



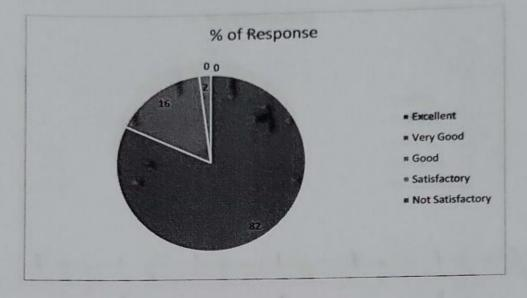
3. Has the curriculum covered all the aspects of the program outcomes

| Has the curriculum covered all the aspects of the program outcomes | Excellent | Very Good | Good | Satisfactory | Not Satisfactory |
|--|-----------|--------------|------|--------------|---------------------|
| % of Response | 78.00 | 22.00 | 0.00 | 0.00 | 0.00 |



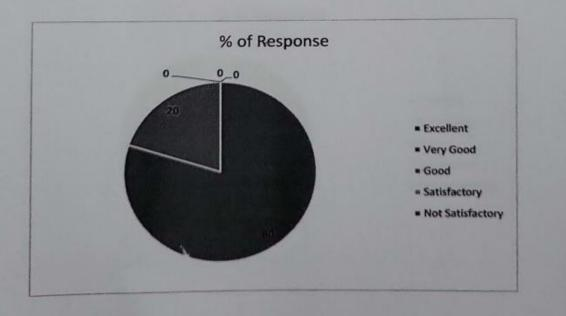
| How do you rate the electives offered in relation to the Technological Advancements? | Excellent | Very Good | Good | Satisfactory | Not Satisfactory |
|---|-----------|--------------|------|--------------|---------------------|
| % of Response | 82.00 | 16.00 | 2.00 | 0.00 | 0.00 |

4. How do you rate the electives offered in relation to the Technological Advancements?



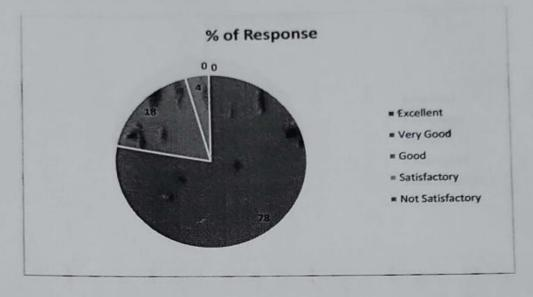
5. Teaching Quality is of high standards

| Teaching Quality is of high standards | Excellent | Very Good | Good | Satisfactory | Not Satisfactory |
|---------------------------------------|-----------|--------------|------|--------------|---------------------|
| % of Response | 80.00 | 20.00 | 0.00 | 0.00 | 0.00 |



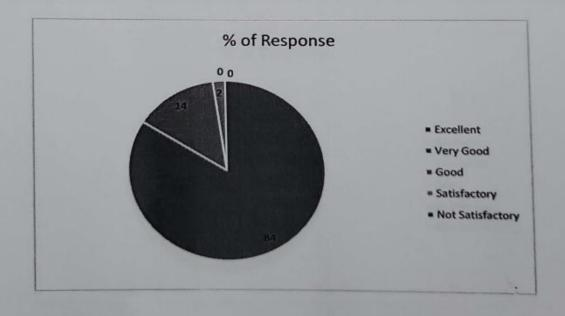
| The overall environment in the class was conductive to learning | Excellent | Very Good | Good | Satisfactory | Not Satisfactory |
|---|-----------|--------------|------|--------------|---------------------|
| % of Response | 78.00 | 18.00 | 4.00 | 0.00 | 0.00 |

6. The overall environment in the class was conductive to learning



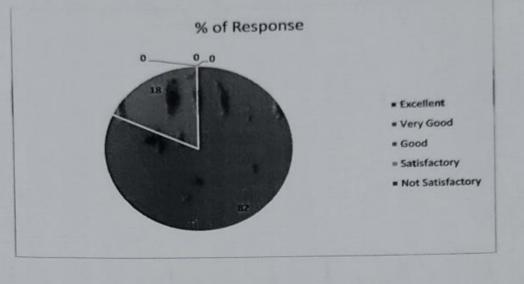
7. Laboratory Facilities are good

| Laboratory Facilities are good | Excellent | Very Good | Good | Satisfactory | Not Satisfactory |
|-----------------------------------|-----------|--------------|------|--------------|---------------------|
| % of Response | 84.00 | 14.00 | 2.00 | 0.00 | 0.00 |



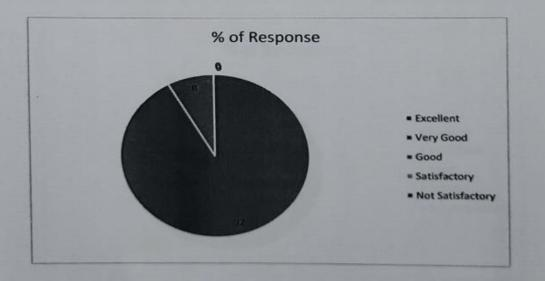
| Jeets/Research Envi | ronment is pro | Tucu | | | |
|--|----------------|--------------|------|--|-----------------------------|
| Projects/Research Environment is provided | Excellent | Very Good | Good | | Not Satisfactory 0.00 |
| | | | | | |


8. Projects/Re t is provided



9. Examination and Evaluation process is fair and transparent

| Examination and Evaluation process is fair and transparent | Excellent | Very Good | Good | Satisfactory | Not Satisfactory |
|--|-----------|--------------|------|--------------|---------------------|
| % of Response | 92.00 | 8.00 | 0.00 | 0.00 | 0.00 |

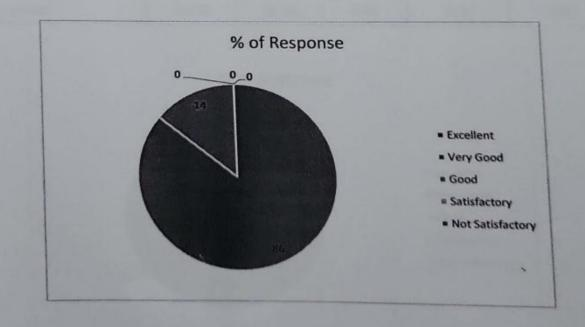




Not Satisfactory

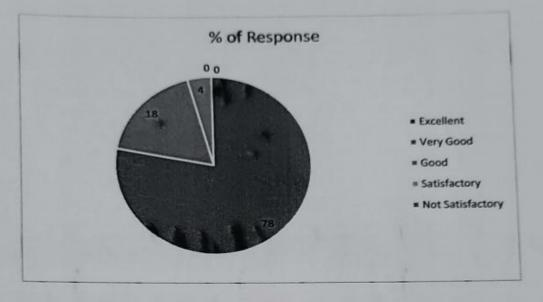
11. Placement facilities are satisfactory

| Placement facilities are satisfactory | Excellent | Very Good | Good | Satisfactory | Not Satisfactory |
|---------------------------------------|-----------|--------------|------|--------------|---------------------|
| % of Response | 86.00 | 14.00 | 0.00 | 0.00 | 0.00 |



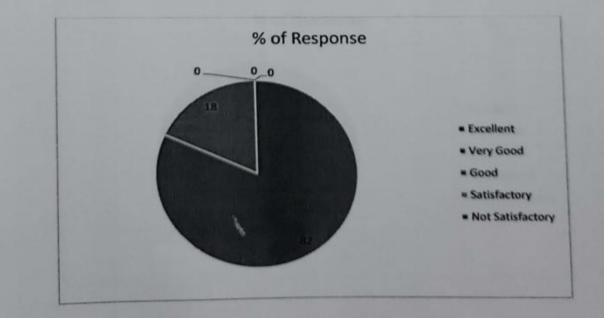
12. Providing industrial visits/ internships

| Providing industrial visits/ internships | Excellent | Very Good | Good | Satisfactory | Not Satisfactory |
|---|-----------|--------------|------|--------------|---------------------|
| % of Response | 78.00 | 18.00 | 4.00 | 0.00 | 0.00 |



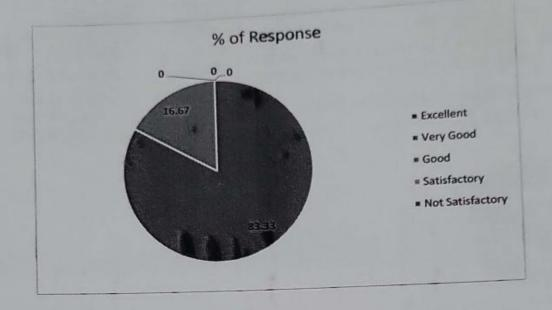
13. Through the present program inputs, are you confident of meeting your future goals

| Through the present program inputs, are you confident of meeting your future goals | Excellent | Very Good | Good | Satisfactory | Not Satisfactory |
|---|-----------|--------------|------|--------------|---------------------|
| % of Response | 82.00 | 18.00 | 0.00 | 0.00 | 0.00 |



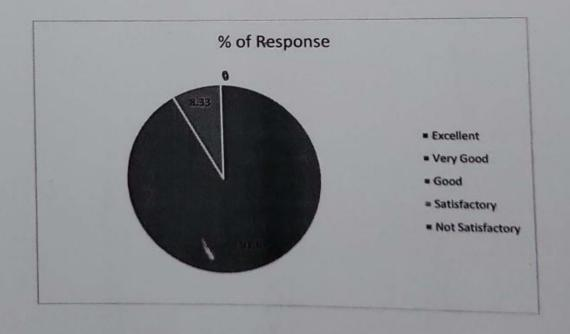
FACULTY FEEDBACK

| 1. Curriculum is based on | the needs of th | ne stake hole | ders | L s story | Not Satisfactory |
|---|-----------------|---------------|------|--------------|---------------------|
| Curriculum is based on the needs of the stake holders | Excellent | Very Good | Good | Satisfactory | 0.00 |
| % of Response | 83.33 | 16.67 | 0.00 | | |



2. Objectives of the syllabus are well defined and clear to teachers & students

| Objectives of the syllabus are well defined and clear to teachers & students | Excellent | Very Good | Good | Satisfactory | Not Satisfactory |
|--|-----------|--------------|------|--------------|---------------------|
| % of Response | 91.67 | 8.33 | 0.00 | 0.00 | 0.00 |





(Autonomous) ADB Road, Surampalem, E.G.Dt, A.P. - 533 437 (Approved by AICTE, Permanently Affiliated to JNTUK, Kakinada, Accredited by NAAC with 'A' Grade) (Recognized by UGC Under Sections 2(f) and 12 (B) of UGC act, 1956) Ph: 08852 - 252233, 34. Website: www.pragati.ac.in

DEPARTMENT OF CSE (DATA SCIENCE)

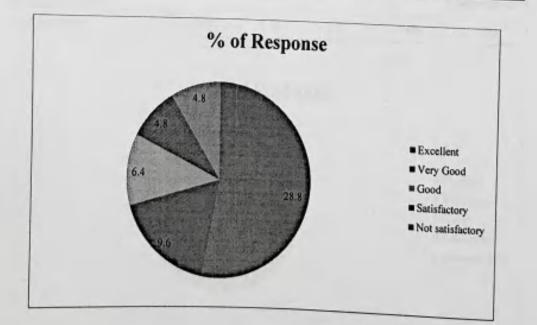
Feedback Analysis on Curriculum Design from Stake holders - 2022-23

The Department collects feedback from its stakeholders to monitor and evaluate its performance quality on curriculum and curriculum related issues. The feedback forms were collected from students on several aspects of curriculum and its learning related issues in terms of quality, competence, skills and professionalism. This feedback also considers other issues like delivery of curriculum by teachers. The report of feedback analysis is submitted to IQAC for necessary action and thereafter the analysis is shared with BoS Committee to take necessary measures and actions as to comply with the issues raised by the Stakeholders in New Curriculum.

STUDENT FEEDBACK

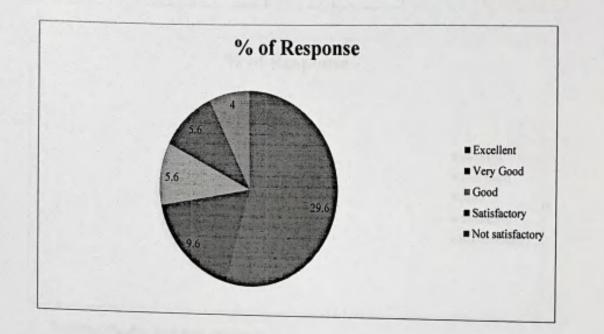
1. How do you rate the syllabus of the courses that you have studied in relation to the competencies expected out of the course

| How do you rate the syllabus of the courses that you have studied in relation to the competencies expected out of the course | Excellent | Very Good | Good | Satisfactory | Not Satisfactory |
|--|-----------|--------------|------|--------------|---------------------|
| % of Response | 28.80 | 9.60 | 6.40 | 4.80 | 4.80 |



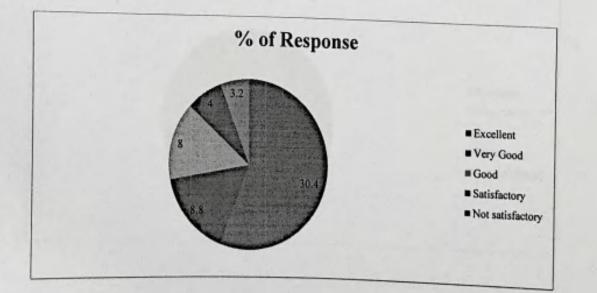
2. Syllabus contains necessary technical skills to face the industry needs

| Syllabus contains necessary technical skills to face the industry needs | Excellent | Very Good | Good | Satisfactory | Not Satisfactory |
|---|-----------|--------------|------|--------------|---------------------|
| % of Response | 29.60 | 9.60 | 5.60 | 5.60 | 4.00 |



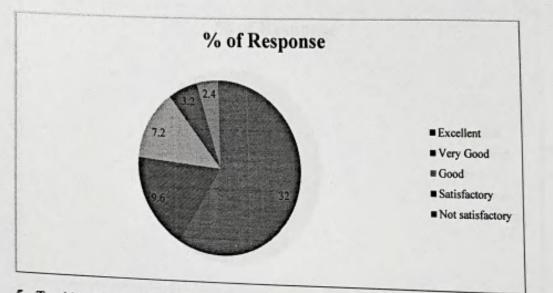
3. Has the curriculum covered all the aspects of the program outcomes

| Has the curriculum covered all the aspects of the program outcomes | Excellent | Very Good | Good | Satisfactory | Not Satisfactory |
|--|-----------|--------------|------|--------------|---------------------|
| % of Response | 30.40 | 8.80 | 8.00 | 4.00 | 3.20 |



4. How do you rate the electives offered in relation to the Technological Advancements?

| How do you rate the electives offered in relation to the Technological Advancements? | Excellent | Very Good | Good | Satisfactory | Not Satisfactory |
|---|-----------|--------------|------|--------------|---------------------|
| % of Response | 32.00 | 9.60 | 7.20 | 3.20 | 2.40 |

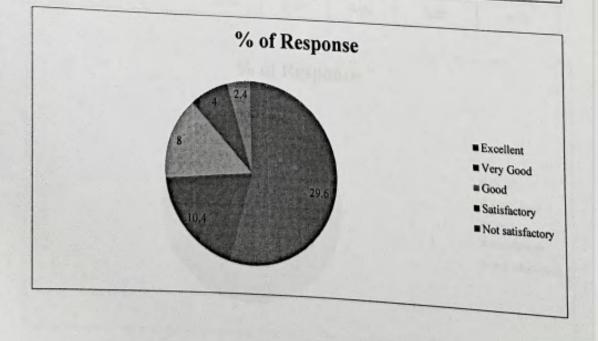


5. Teaching Quality is of high standards

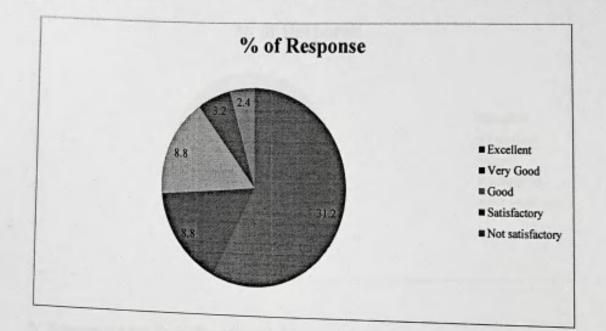
E

1

| Teaching Quality is of high standards | Excellent | Very Good | Good | Satisfactory | Not |
|--|-----------|--------------|------|--------------|--------------|
| % of Response | 29.60 | 10.40 | 8.00 | | Satisfactory |
| and the second sec | | 275 | 0.00 | 4.00 | 2.40 |

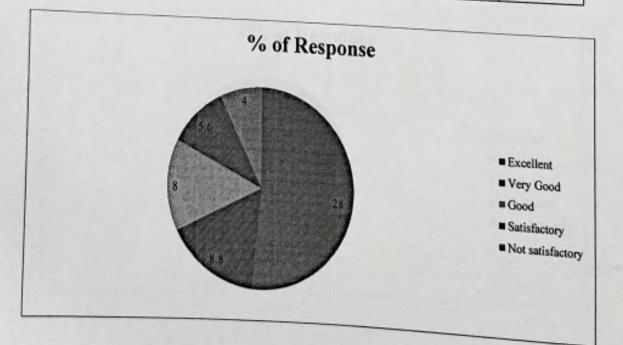


| The overall environment in the class was conductive to learning | Excellent | Very Good | Good | Satisfactory | Not Satisfactory |
|---|-----------|--------------|------|--------------|---------------------|
| % of Response | 31.20 | 8.80 | 8.80 | 3.20 | 2.40 |



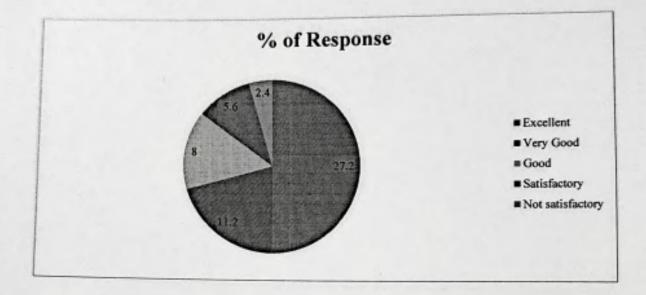
7. Laboratory Facilities are good

| Laboratory Facilities are good | Excellent | Very Good | Good | Satisfactory | Not |
|-----------------------------------|-----------|--------------|------|--------------|--------------|
| % of Response | 28.00 | 8.80 | 0.00 | | Satisfactory |
| | | 0.00 | 8.00 | 5.60 | 4.00 |



8. Projects/Research Environment is provided

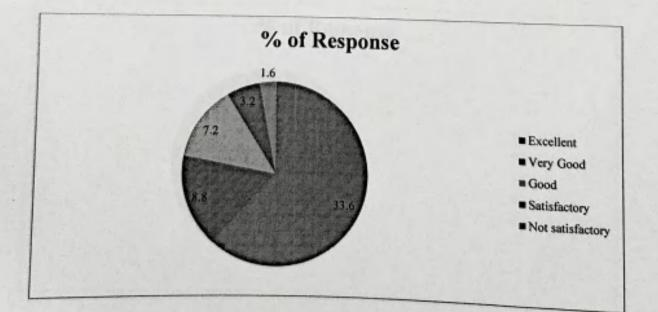
| Excellent | Very | Good | Satisfactory | Not Satisfactory |
|-----------|--------------------|----------------|---------------------|--------------------------------|
| 27.20 | | 8.00 | 5.60 | 2.40 |
| | Excellent 27.20 | Excellent Good | Excellent Good Good | Excellent Good Good Substances |



9. Examination and Evaluation process is fair and transparent

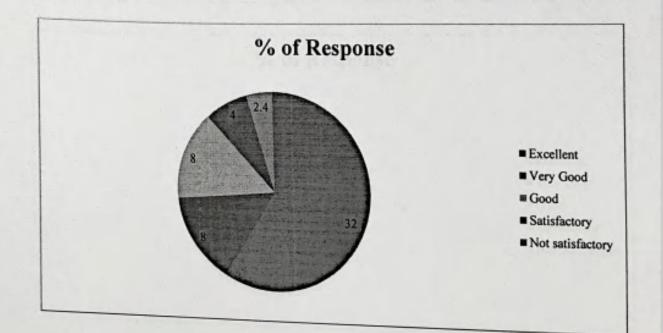
,

| Examination and Evaluation process is fair and transparent | and the second se | Very Good | Good | Satisfactory | Not Satisfactory |
|--|---|--------------|------|--------------|---------------------|
| % of Response | 33.60 | 8.80 | 7.20 | 3.20 | 1.60 |



10. Library facilities are adequate

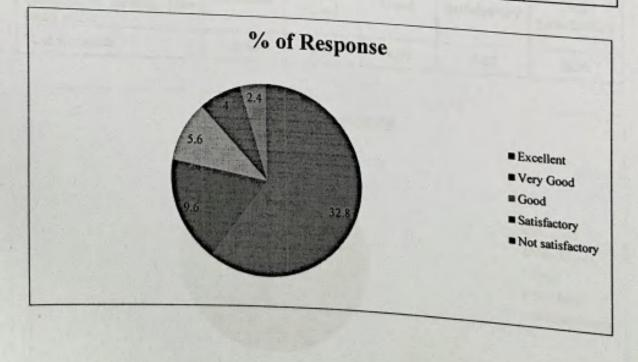
| Library facilities are adequate | Excellent | Very Good | Good | Satisfactory | Not Satisfactory |
|------------------------------------|-----------|--------------|------|--------------|---------------------|
| % of Response | 32.00 | 8.00 | 8.00 | 4.00 | 2.40 |

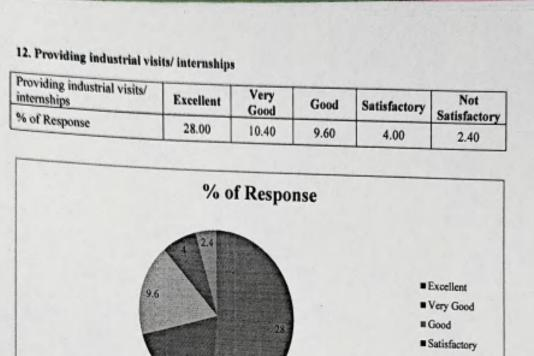


11. Placement facilities are satisfactory

DI

| Placement facilities are satisfactory | Excellent | Very Good | Good | Satisfactory | Not |
|--|-----------|--------------|------|--------------|--------------|
| % of Response | 32.80 | 9.60 | 5.60 | 4.00 | Satisfactory |
| | | 1.1 | | 4.00 | 2.40 |

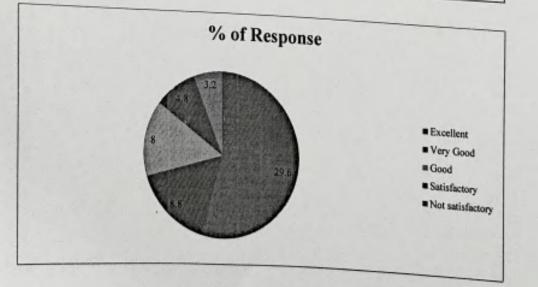




Not satisfactory

13. Through the present program inputs, are you confident of meeting your future goals Through

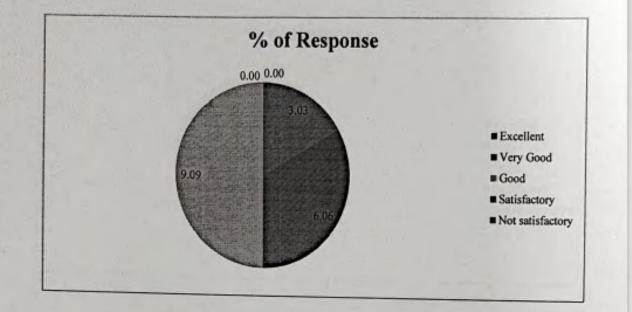
| rinough the present program inputs, are you confident of meeting your future goals | Excellent | Very Good | Good | Satisfactory | Not Satisfactory |
|---|-----------|--------------|------|--------------|---------------------|
| % of Response | 29.60 | 8.80 | 8.00 | | |
| | | | 0.00 | 4.80 | 3.20 |



FACULTY FEEDBACK

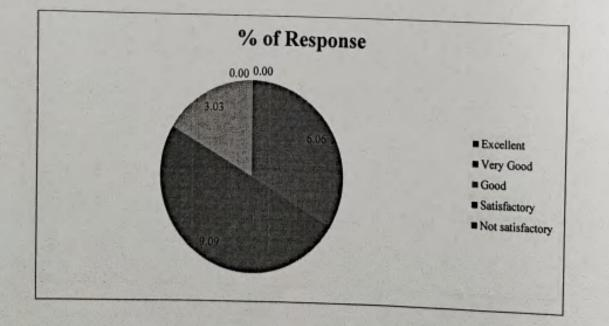
1. Curriculum is based on the needs of the stake holders

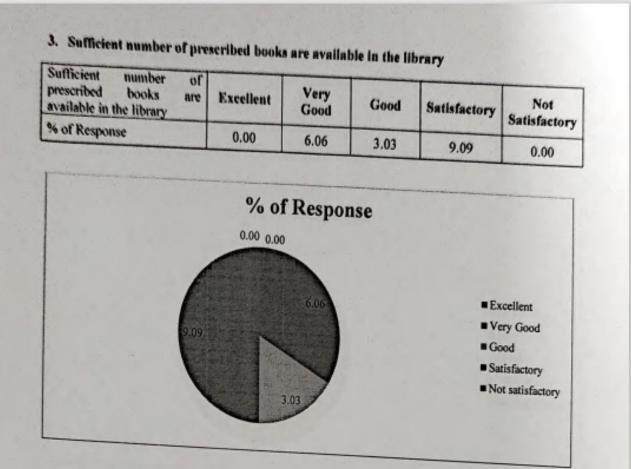
| Curriculum is based on the needs of the stake holders | Excellent | Very Good | Good | Satisfactory | Not Satisfactory |
|---|-----------|--------------|------|--------------|---------------------|
| % of Response | 3.03 | 6.06 | 9.09 | 0.00 | 0.00 |



2. Objectives of the syllabus are well defined and clear to teachers & students

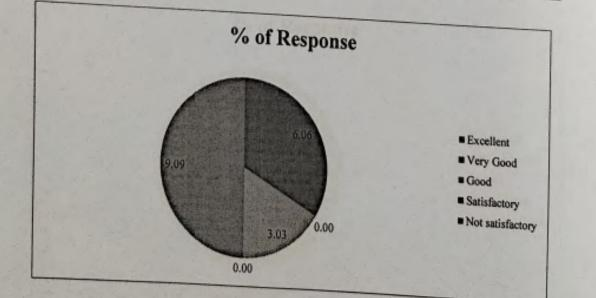
| | | Satisfactory |
|------|------|--------------|
| 3.03 | 0.00 | 0.00 |
| 3 | .03 | .03 0.00 |





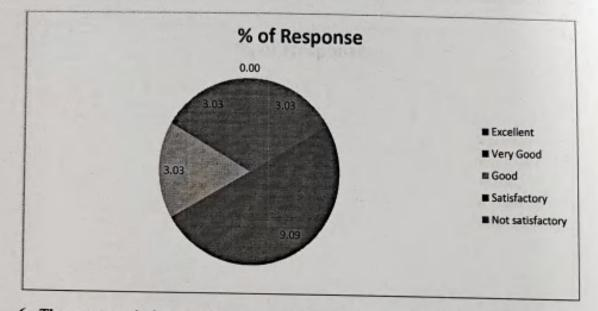
4. Sufficient practical exposure is provided for the theoretical concepts in the cou

| Sufficient practical exposure is provided for the theoretical concepts in the courses | Excellent | Very Good | Corel. | Satisfactory | |
|--|-----------|--------------|--------|--------------|---------|
| % of Response | 6.06 | 0.00 | | | succory |
| | 0.00 | 0.00 | 3.03 | 0.00 | 9.09 |



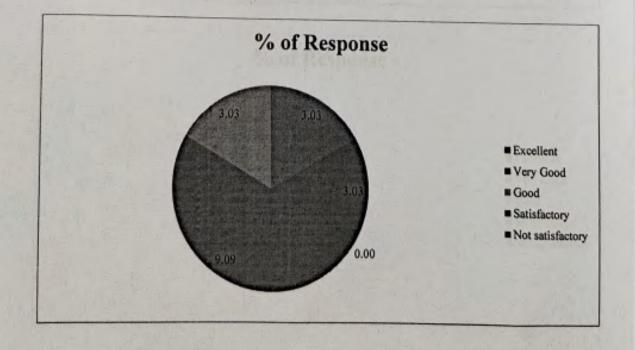
5. The course has good balance between theory & application.

| The course has good balance between theory & application. | | Very Good | Good | Satisfactory | Not Satisfactory |
|---|------|--------------|------|--------------|---------------------|
| % of Response | 3.03 | 9.09 | 3.03 | 3.03 | 0.00 |



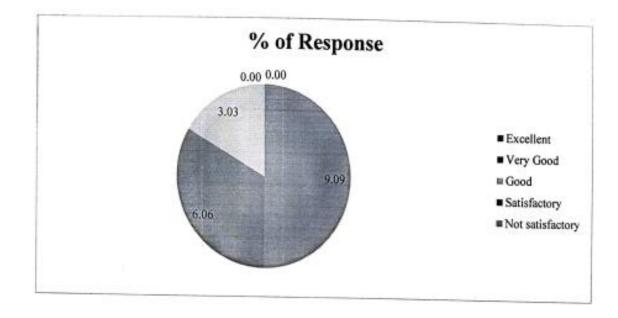
6. The course curriculum provides opportunities to develop employable skill in the student.

| The course curriculum provides opportunities to develop employable skill in the student. | Excellent | Very Good | Good | Satisfactory | Not Satisfactory |
|---|-----------|--------------|------|--------------|---------------------|
| % of Response | 3.03 | 3.03 | 0.00 | 9.09 | 3.03 |



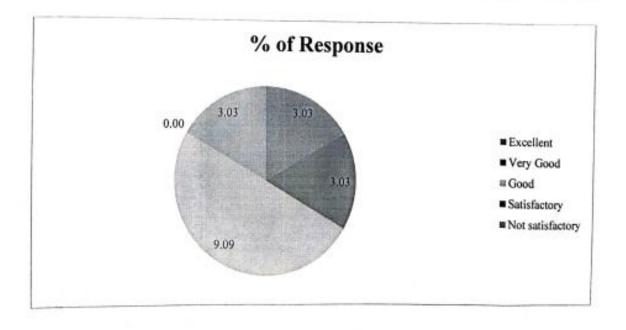
7. Tests and examinations are conducted at appropriate time with proper coverage of syllabus

| Tests and examinations are conducted at appropriate time with proper coverage of syllabus | Franklant | Very Good | Good | Satisfactory | Not Satisfactory |
|--|-----------|--------------|------|--------------|---------------------|
| % of Response | 9.09 | 6.06 | 3.03 | 0.00 | 0.00 |



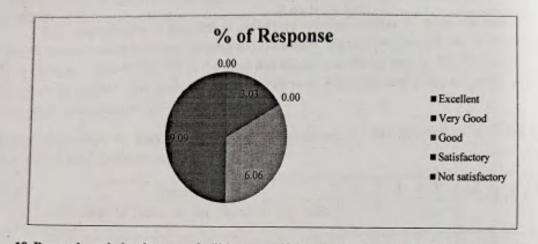
8. Would you have the freedom to adopt new techniques of teaching.

| Would you have the freedom to adopt new techniques of teaching. | Excellent | Very Good | Good | Satisfactory | Not Satisfactory |
|---|-----------|--------------|------|--------------|---------------------|
| % of Response | 3.03 | 3.03 | 9.09 | 0.00 | 3.03 |



9. The college provide encouragement to all faculty members to participate in professional development & faculty development programme.

| The college provide encouragement to all faculty members to participate in professional development & faculty development programme. | Excellent | Very Good | Good | Satisfactory | Not Satisfactory |
|---|-----------|--------------|------|--------------|---------------------|
| % of Response | 3.03 | 0.00 | 6.06 | 9.09 | 0.00 |



10. Research and development facilities are widely extended to all faculty members for research-oriented projects.

| Research and development facilities are widely extended to all faculty members for research- oriented projects. | Excellent | Very Good | Good | Satisfactory | Not Satisfactory |
|---|-----------|--------------|------|--------------|---------------------|
| % of Response | 0.00 | 3.03 | 6.06 | 3.03 | 6.06 |

